Algorithmische Grundlagen und Vermittlung der Informatik Lehrstuhl 11 (Algorithm Engineering) Prof. Dr. Johannes Fischer



Vorläufiges Skriptum VL Text-Indexierung und Information Retrieval

Wintersemester 2018/19 last update: November 13, 2018

Disclaimer 1

Dieses Skript wird den Studierenden an der TU Dortmund im Voraus zur Verfügung gestellt. Die Inhalte werden im Laufe des Semesters aber noch angepasst. Die horizontale Linie kennzeichnet den bisher tatsächlich behandelten Stoff. Mit (*) markierte Abschnitte wurden in diesem Semester nicht in der Vorlesung behandelt (können aber durchaus prüfungsrelevant sein, z.B. wenn Teile daraus in den Übungen behandelt wurden).

Disclaimer 2

Students attending my lectures are often astonished that I present the material in a much livelier form than in this script. The reason for this is the following:

This is a *script*, not a *text book*.

It is meant to *accompany* the lecture, not to *replace* it! We do examples on all concepts, definitions, theorems and algorithms in the lecture, but usually not this script. In this sense, it is **not a good idea** to study the subject soley by reading this script.

1 Recommended Reading

More or less in the order of relevance for this lecture:

- 1. G. Navarro: Compact Data Structures: A Practical Approach. Cambridge University Press, 2016.
- 2. E. Ohlebusch: Bioinformatics Algorithms: Sequence Analysis, Genome Rearrangements, and Phylogenetic Reconstruction. Oldenbusch Verlag, 2013.
- V. Mäkinen, D. Belazzougui, F. Cunial, A. Tomescu: Genome-Scale Algorithm Design. Cambridge University Press, 2015.
- 4. D. Gusfield: Algorithms on Strings, Trees, and Sequences. Cambridge University Press, 1997.

- 5. R. Baeza-Yates and B. Ribeiro-Neto: *Modern information retrieval* (2nd edition). Person Education Limited, 2011.
- M. Crochemore, C. Hancart, T. LeCroq: Algorithms on Strings. Cambridge University Press, 2001.
- D. Adjeroh, T. Bell, and A. Mukherjee: The Burrows-Wheeler Transform: Data Compression, Suffix Arrays and Pattern Matching. Springer, 2008.

2 Tries

Definition 1. Let $S = \{S_1, \ldots, S_k\}$ be a set of k prefix-free strings (meaning that no string is a prefix of another string) over the alphabet Σ of size $\sigma = |\Sigma|$. A trie on S is a rooted tree S = (V, E) with edge labels from Σ that fulfills the following two constraints:

- 1. $\forall v \in V$: all outgoing edges from v start with a different $a \in \Sigma$.
- 2. For all $S_i \in S$ there is a leaf ℓ such that S_i is the concatenation of the labels on the root-to- ℓ path.
- 3. For all leaves $\ell \in V$ there is a string $S_i \in S$ such the root-to- ℓ path spells out exactly S_i .

We often deal with *compacted* tries, which can be defined similarly to Def. 1, with the difference that the edge labels are now from Σ^+ , and with an additional constraint:

4. Apart from the root, all nodes have out-degree $\neq 1$.

Tries support existential queries ("Is pattern P one of the strings in S?"), prefix queries ("Which strings in S have P as a prefix?"), and also predecessor queries ("If P is none of the strings in S, which ones are lexicographically closest?"). All of those queries work in a top-down manner, starting at the root and trying to match further characters in P on the way down. The search time of all these operations depends mainly on the way the outgoing edges of a trie node are implemented; this is what we consider next.

Let v be a node in the trie.

- 1. We can simply scan all of v's outgoing edges to find the next character of P. This results in $O(|P| \cdot \sigma)$ search time. The space of the trie is O(n+k) = O(n) for $n = \sum_{i=1}^{k} |s_i|$ being the total size of the strings in S.
- 2. The outgoing edges are implemented as arrays of size σ . This results in optimal O(|P|) search time, but the space shoots up to $O(n \cdot \sigma)$.
- 3. We can use either a hash table at every node, or a global hash table using (node, character) pairs as keys. In any case, this results in optimal O(|P|) search time, but only with high probability. Also, predecessor searches are not supported. The space is O(n).
- 4. The outgoing edges are implemented as arrays of size s_v , where s_v denotes the number of v's children. Using binary search over these arrays, this results in total $O(|P| \log \sigma)$ search time. The overall space is O(n) (WHY?). Note that if the trie is dynamic, the arrays can be replaced by balanced binary search trees, yielding the same running times.

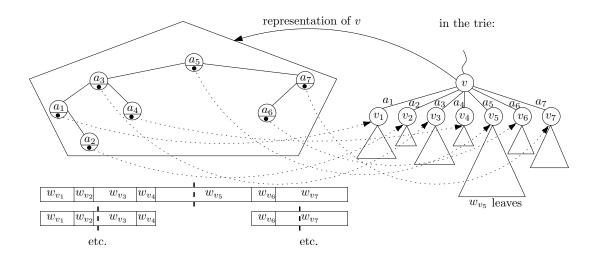


Figure 1: Representation of trie nodes with weight-balanced binary search trees.

- 5. Modifying the previous approach, we can use weight-balanced binary search trees (WB-BST), where each trie node v has a weight w_v equal to the number of leaves below v (hence, the number of strings stored in v's subtree). Then the binary search tree at every trie node v with children v_1, \ldots, v_x is formed as follows (see also Fig. 1). Split the total weights w_{v_1}, \ldots, w_{v_x} exactly in the middle (namely at $\sum w_{v_i}/2$), respecting the lexicographic order of the corresponding characters. This creates the root of the WB-BST (the character touching this middle). The process continues recursively in the left and right children of the root. It is then easy to see that one character comparison in any WB-BST either advances one character in P, or reduces the number of strings to be considered by at least 1/2. Since the latter situation can happen only log k times, this results in a total search time of $O(|P| + \log k)$, while the space remains linear.
- 6. Here comes the climax! Divide the trie into an upper top tree and several lower bottom trees by declaring all maximally deep nodes with weight at least σ as leaves of the top tree. Then use approach (5) for the nodes in the bottom trees; since their size is now $O(\sigma)$, this results in $O(|P| + \log \sigma)$ time. In the top tree, all branching nodes (meaning thay have at least 2 children) are handled by approach (2) above. Since the number of branching nodes in the top tree are at most $O(n/\sigma)$, this results in O(n) total space for the entire trie. Non-branching nodes of the top tree are simply stored by noting the character of their only outgoing edge. In sum, we get $O(|P| + \log \sigma)$ time, and O(n) space.

3 Suffix Trees and Arrays

In this section we will introduce suffix trees and suffix arrays, which, among many other things, can be used to solve the string matching task: find pattern P of length m in a text T of length n in O(n + m) time. We already know that other methods (Boyer-Moore, e.g.) solve this task in the same time. So why do we need suffix trees?

The advantage of suffix trees and arrays over the other string-matching algorithms (Boyer-Moore, KMP, etc.) is that those structures are an *index* of the text. So, if T is *static* and there are several patterns to be matched against T, the O(n)-task for building the index needs to be done only once, and subsequent matching-tasks can be done in time proportional only to m, and only weakly depends on n ("weakly" meaning, for example, logarithmically). If $m \ll n$, this is a clear advantage over the other algorithms.

Throughout this section, let $T = t_1 t_2 \dots t_n$ be a text over an alphabet Σ of size σ . We use the notation $T_{i\dots j}$ as an abbreviation of $t_i t_{i+1} \dots t_j$, the substring of T ranging from i to j.

To make this more formal, let P be a pattern of length m. We will be concerned with the two following problems:

Problem 1. Counting: Return the number of matches of P in T. Formally, return the size of $O_P = \{i \in [1, n] : T_{i...i+m-1} = P\}$

Problem 2. Reporting: Return all occurrences of P in T, i. e., return the set O_P .

Definition 2. The *i*'th suffix of T is the substring $T_{i...n}$ and is denoted by T^i .

3.1 Suffix- and LCP-Arrays

Definition 3. The suffix array A of T is a permutation of $\{1, 2, ..., n\}$ such that A[i] is the *i*-th smallest suffix in lexicographic order: $T^{A[i-1]} < T^{A[i]}$ for all $1 < i \leq n$.

Hence, the suffix array is a compact representation (O(n) space) of the sorted order of all suffixes of a text.

The second array H builds on the suffix array:

Definition 4. The LCP-array H of T is defined such that H[1] = 0, and for all i > 1, H[i] holds the length of the longest common prefix of $T^{A[i]}$ and $T^{A[i-1]}$.

From now on, we assume that T terminates with a \$, and we define \$ to be lexicographically smaller than all other characters in Σ : \$ < a for all $a \in \Sigma$.

3.2 Suffix Trees

Definition 5. The suffix tree of T is a compact trie over all suffixes $\{T^1, T^2, \ldots, T^n\}$.

The following definitions make it easier to argue about suffix trees and compact tries in general:

Definition 6. Let S = (V, E) be a compact trie.

- For $v \in V$, \overline{v} denotes the concatenation of all path labels from the root of S to v.
- $|\overline{v}|$ is called the string-depth of v and is denoted by d(v).
- S is said to display $\alpha \in \Sigma^*$ iff $\exists v \in V, \beta \in \Sigma^* : \overline{v} = \alpha\beta$.
- If $\overline{v} = \alpha$ for $v \in V, \alpha \in \Sigma^*$, we also write $\overline{\alpha}$ to denote v.
- words(S) denotes all strings in Σ^* that are displayed by S: words(S) = { $\alpha \in \Sigma^* : S \text{ displays } \alpha$ }

[NB. With these new definitions, an alternative definition of suffix trees would be: "The suffix tree of T is a compact trie that displays exactly the subwords of T."]

It is useful if each suffix ends in a leaf of S. This can again be accomplished by adding a new character $\$ \notin \Sigma$ to the end of T, and build the suffix tree over T. This gives a one-to-one correspondence between T's suffixes and the leaves of S, which implies that we can *label the leaves* with a function l by the start index of the suffix they represent: $l(v) = i \iff \overline{v} = T^i$.

The following observations relate the suffix array A and the LCP-array H with the suffix tree S.

Observation 1. If we do a lexicographically-driven depth-first search through S (visit the children in lexicographic order of the first character of their corresponding edge-label), then the leaf-labels seen in this order give the suffix-array A.

To relate the LCP-array H with the suffix tree S, we need to define the concept of lowest common ancestors:

Definition 7. Given a tree S = (V, E) and two nodes $v, w \in V$, the lowest common ancestor of v and w is the deepest node in S that is an ancestor of both v and w. This node is denoted by LCA(v, w).

Observation 2. The string-depth of the lowest common ancestor of the leaves labeled A[i] and A[i-1] is given by the corresponding entry H[i] of the LCP-array, in symbols: $\forall i > 1 : H[i] = d(\text{LCA}(\overline{T^{A[i]}}, \overline{T^{A[i-1]}})).$

An important implementation detail is that the edge labels in a suffix tree are represented by a pair (i, j), $1 \le i \le j \le n$, such that $T_{i...j}$ is equal to the corresponding edge label. This ensures that an edge label uses only a constant amount of memory.

From this implementation detail and the fact that S contains exactly n leaves and hence less than n internal nodes, we can formulate the following theorem:

Theorem 1. A suffix tree of a text of length n occupies O(n) space in memory.

3.3 Searching in Suffix Trees

Since the suffix tree is a trie, we can use any of the methods from the section on tries (Sect. 2) for navigation: for example, the *counting* the number of pattern matches can be done in $O(m \log \sigma)$ time (with outgoing-edge representation (4) from the previous chapter on tries): traverse the tree from the root downwards, in each step locating the correct outgoing edge, until P has been scanned completely. More formally, suppose that $P_{1...i-1}$ have already been parsed for some $1 \leq i < m$, and our position in the suffix tree S is at node v ($\overline{v} = P_{1...i-1}$). We then find v's outgoing edge e whose label starts with P_i . This takes $O(\log \sigma)$ time. We then compare the label of e character-by-character with $P_{i...m}$, until we have read all of P (i = m), or until we have reached position $j \geq i$ for which $\overline{P_{1...j}}$ is a node v' in S, in which case we continue the procedure at v'. This takes a total of $O(m \log \sigma)$ time. With the more sophisticated representation (6) from Sect. 2 this time can be reduced to $O(m + \log \sigma)$.

Suppose the search procedure has brought us successfully to a node v, or to the incoming edge of node v. We then output the size of S_v , the subtree of S rooted at v. This can be done in constant time, assuming that we have labeled all nodes in S with their subtree sizes. This answers the *counting query*. For *reporting* all positions where the pattern matches, we output the labels of all leaves in S_v (recall that the leaves are labeled with text positions).

Theorem 2. The suffix tree can answer counting queries in $O(m + \log \sigma)$ time, and reporting queries in $O(m + \log \sigma + |O_P|)$ time.

3.4 Linear-Time Construction of Suffix Trees

Assume for now that we are given T, A, and H, and we wish to construct S, the suffix tree of T. We will show in this section how to do this in O(n) time. Later, we will also see how to construct A and H only from T in linear time. In total, this will give us an O(n)-time construction algorithm for suffix trees. The idea of the algorithm is to insert the suffixes into S in the order of the suffix array: $T^{A[1]}, T^{A[2]}, \ldots, T^{A[n]}$. To this end, let S_i denote the partial suffix tree for $0 \le i \le n$ (S_i is the compact Σ^+ -tree with $words(S_i) = \{T_{A[k]\dots j} : 1 \le k \le i, A[k] \le j \le n\}$). In the end, we will have $S = S_n$.

We start with S_0 , the tree consisting only of the root (and thus displaying only ϵ). In step i+1, we climb up the *rightmost path* of S_i (i.e., the path from the leaf labeled A[i] to the root) until we meet the deepest node v with $d(v) \leq H[i+1]$. If d(v) = H[i+1], we simply insert a new leaf x to S_i as a child of v, and label (v, x) by $T^{A[i+1]+H[i+1]}$. Leaf x is labeled by A[i+1]. This gives us S_{i+1} .

Otherwise (i.e., d(v) < H[i+1]), let w be the child of v on S_i 's rightmost path. In order to obtain S_{i+1} , we split up the edge (v, w) as follows.

- 1. Delete (v, w).
- 2. Add a new node y and a new edge (v, y). (v, y) gets labeled by $T_{A[i]+d(v)\dots A[i]+H[i+1]-1}$.
- 3. Add (y, w) and label it by $T_{A[i]+H[i+1]\dots A[i]+d(w)-1}$.
- 4. Add a new leaf x (labeled A[i+1]) and an edge (y, x). Label (y, x) by $T^{A[i+1]+H[i+1]}$.

The correctness of this algorithm follows from observations 1 and 2 above. Let us now consider the execution time of this algorithm. Although climbing up the rightmost path could take O(n)time in a single step, a simple amortized argument shows that the running time of this algorithm can be bounded by O(n) in total: each node traversed in step *i* (apart from the last) is *removed* from the rightmost path and will not be traversed again for all subsequent steps j > i. Hence, at most 2n nodes are traversed in total.

Theorem 3. We can construct T's suffix tree in linear time from T's suffix- and LCP-array.

3.5 Construction of Suffix Arrays

The first task we consider is how to construct the suffix array; i.e., how to actually sort the suffixes of a text $T_{1...n}$ lexicographically. We want to do this quicker than in $O(n^2 \lg n)$ time, which is what we would achieve by employing a comparison-based sorting algorithm like merge sort.

3.5.1 $O(n \lg n)$ -Time Construction

The idea of a simple $O(n \lg n)$ -time algorithm is to repeatedly bucket-sort the suffixes in an MSB-first-like fashion, in step j using the characters $T_{i+2^{j-1}\dots i+2^{j}-1}$ as the sort key for suffix T^i . Such a radix step is possible in O(n) time, since by induction, all suffixes are already sorted by their first 2^{j-1} characters. This algorithm is often called *prefix doubling*. We did examples and pseudo-code in the lecture; more details can also be found in:

• V. Heun: Skriptum zur Vorlesung Algorithmen auf Sequenzen. LMU München, 2016. Chapter 5.1.3. Available at https://www.bio.ifi.lmu.de/mitarbeiter/volker-heun/ notes/as5.pdf.

3.6 Linear-Time Construction of Suffix Arrays

Now we explain the *induced sorting* algorithm for constructing suffix arrays (called *SAIS* in the literature). Its basic idea is to sort a certain subset of suffixes recursively, and then use this result to *induce* the order of the remaining suffixes.

- Ge Nong, Sen Zhang, Wai Hong Chan: Two Efficient Algorithms for Linear Time Suffix Array Construction. IEEE Trans. Computers **60**(10): 1471–1484 (2011).
- E. Ohlebusch: Bioinformatics Algorithms: Sequence Analysis, Genome Rearrangements, and Phylogenetic Reconstruction. Oldenbusch Verlag, 2013. Chapter 4.1.2.

Definition 8. For $1 \leq i < n$, suffix T^i is said to be S-type if $T^i <_{\text{lex}} T^{i+1}$, and L-type otherwise. The last suffix is defined to be S-type. For brevity, we also use the terms S- and L-suffixes for suffixes of the corresponding type.

The type of each suffix can be determined in linear time by a right-to-left scan of T: first, T^n is declared as S-type. Then, for every *i* from n-1 to 1, T^i is classified by the following rule:

 T^i is S-type iff either $t_i < t_{i+1}$, or $t_i = t_{i+1}$ and T^{i+1} is S-type.

We further say that an S-suffix T^i for i > 1 is of type S^* iff T^{i-1} is of type L; the first suffix T^1 is thus never of type S^{*}. (Note that the S-suffixes still include the S^{*}-suffixes in what follows.)

In A, all suffixes starting with the same character $c \in \Sigma$ form a consecutive interval, called the *c*-bucket henceforth. Observe that in any *c*-bucket, the L-suffixes precede the S-suffixes. Consequently, we can sub-divide buckets into S-type buckets and L-type buckets.

Now the induced sorting algorithm can be explained as follows:

- 1. Sort the S*-suffixes. This step will be explained in more detail below.
- 2. Put the sorted S*-suffixes into their corresponding S-buckets, without changing their order.
- 3. Induce the order of the L-suffixes by scanning A from left to right: for every position i in A, if $T^{A[i]-1}$ is L-type, write A[i] 1 to the current head of the L-type c-bucket $(c = t_{A[i]-1})$, and increase the current head of that bucket by one. Note that this step can only induce "to the right" (the current head of the c-bucket is larger than i).
- 4. Induce the order of the S-suffixes by scanning A from right to left: for every position i in A, if $T^{A[i]-1}$ is S-type, write A[i]-1 to the current end of the S-type c-bucket ($c = t_{A[i]-1}$), and decrease the current end of that bucket by one. Note that this step can only induce "to the left," and might intermingle S-suffixes with S*-suffixes.

It remains to explain how the S*-suffixes are sorted (step 1 above). To this end, we define:

Definition 9. An S*-substring is a substring $T_{i..j}$ with $i \neq j$ of T such that both T^i and T^j are S*-type, but no suffix in between i and j is also of type S*.

Let $R_1, R_2, \ldots, R_{n'}$ denote these S*-substrings, and σ' be the number of different S*-substrings. We assign a name $v_i \in [1, \sigma']$ to any such R_i , such that $v_i < v_j$ if $R_i <_{\text{lex}} R_j$ and $v_i = v_j$ if $R_i = R_j$. We then construct a new text $T' = v_1 \ldots v_{n'}$ over the alphabet $[1, \sigma']$, and build the suffix array A' of T' by applying the inducing sorting algorithm recursively to T' if $\sigma' < n'$ (otherwise there is nothing to sort, as then the order of the S*-suffixes is given by the order of the S*-substrings). The crucial property to observe here is that the order of the suffixes in T' is the same as the order of the respective S*-suffixes in T; hence, A' determines the sorting of the S*-suffixes in T. Further, as at most every second suffix in T can be of type S*, the complete algorithm has worst-case running time T(n) = T(n/2) + O(n) = O(n), provided that the *naming* of the S*-substrings also takes linear time, which is what we explain next.

The naming of the S*-substrings could be done by any string sorting algorithm, e.g., the optimal $O(N + \sigma)$ time and space sorting algorithm we have seen in the exercises (here, we have $N \leq n$ and also $\sigma \leq n$ if we assume a reduced alphabet). But it is also possible to do something similar to the inducing of the S-suffixes in the induced sorting algorithm (steps 2–4 above), with the difference that in step 2 we put the *unsorted* S*-suffixes into their corresponding buckets (hence they are only sorted according to their first character). Steps 3 and 4 work exactly as described above. At the end of step 4, we can assign names to the S*-substrings by comparing adjacent S*-suffixes naively until we find a mismatch or reach their end; this takes overall linear time.

Theorem 4. We can construct the suffix array for a text of length n in O(n) time.

For proving the correctness of this algorithm, we identified the following key lemma in the lecture:

Lemma 5. If two suffixes T^i and T^j start with the same character, then their lexicographic order is determined by the lexicographic order of the suffixes T^{i+1} and T^{j+1} .

(Note that for a full proof it remains to show that all suffixes are actually considered by the algorithm – see the cited literature for details.)

3.7 Linear-Time Construction of LCP-Arrays

• E. Ohlebusch: Bioinformatics Algorithms: Sequence Analysis, Genome Rearrangements, and Phylogenetic Reconstruction. Oldenbusch Verlag, 2013. Chapters 4.2.1.

It remains to be shown how the LCP-array H can be constructed in O(n) time. Here, we assume that we are given T and A, the text and the suffix array for T.

We will construct H in text order, which is also the order of the inverse suffix array A^{-1} , the latter defined by $A^{-1}[A[i]] = i$ for all $1 \le i \le n$, which is easily computable from A in linear time. In other words, we aim at filling $H[A^{-1}[i]]$ before $H[A^{-1}[i+1]]$, because in this case we know that H cannot decrease too much, as shown next.

Going from suffix T^i to T^{i+1} , we see that the latter equals the former, but with the first character t_i truncated. Let h = H[i]. Then the suffix T^j , $j = A[A^{-1}[i] - 1]$, has a longest common prefix with T^i of length h. So T^{i+1} has a longest common prefix with T^{j+1} of length h - 1. But every suffix T^k that is lexicographically between T^{j+1} and T^{i+1} must have a longest common prefix with T^{j+1} that is at least h - 1 characters long (for otherwise T^k would not be in lexicographic order). In particular, the suffix right before T^{i+1} in A, which is suffix $T^{A[A^{-1}[i+1]-1]}$, must share a common prefix with S_{i+1} of length at least h-1. Hence, $H[A^{-1}[i+1]] \ge h - 1$. We have thus proved the following:

Lemma 6. For all $1 \le i < n$: $H[A^{-1}[i+1]] \ge H[A^{-1}[i]] - 1$.

This gives rise to the following elegant algorithm to construct H:

```
Algorithm 1: Linear-Time Construction of the LCP-Array
```

1 for i = 1, ..., n do $A^{-1}[A[i]] \leftarrow i;$ 2 $h \leftarrow 0, H[1] \leftarrow 0;$ **3** for i = 1, ..., n do if $A^{-1}[i] \neq 1$ then 4 $j \leftarrow A[A^{-1}[i] - 1];$ 5 while $t_{i+h} = t_{j+h}$ do $h \leftarrow h+1$; 6 $H[A^{-1}[i]] \leftarrow h;$ 7 $h \leftarrow \max\{0, h-1\};$ 8 9 end 10 end

The linear running time follows because h starts and ends at 0, is always less than n and decreased at most n times in line 8. Hence, the number of times where k is increased in line 6 is bounded by n, so there are at most 2n character comparisons in the whole algorithm. We have proved:

Theorem 7. We can construct the LCP array for a text of length n in O(n) time.

3.7.1 Practical Improvements (*)

Let us do some algorithm engineering on the LCP-array construction algorithm! The problem with this algorithm is its poor locality behavior, resulting in many *potential cache misses* (4n in total). Our idea is now to rearrange the computations such that in the big for-loop accesses only one array in a random access manner, whereas all other arrays are scanned sequentially. To this end, we first compute a temporary array $\Phi[1, n]$ that at $\Phi[i]$ stores the lexicographic preceeding suffix of $T^{[i]}$. (This is exactly the suffix with whom we have to compare $T^{[i]}$ for longest common prefix computation.) Further, in the for-loop we write the computed LCP-values in *text order*. (This is exactly the order in which they are computed.) The resulting algorithm can be seen in Alg. 2.

Algorithm 2: More Cache-Efficient Linear-Time Construction of the LCP-Array

// assume that T is \$-terminated, so A[1] = n1 $\Phi[n] \leftarrow A[n];$ 2 for $i = 2, \ldots, n$ do $\Phi[A[i]] \leftarrow A[i-1];$ // "with whom I want to be compared" **3** $h \leftarrow 0;$ 4 for i = 1, ..., n do $j \leftarrow \Phi[i];$ 5 while $t_{i+h} = t_{j+h}$ do $h \leftarrow h+1$; 6 $H'[i] \leftarrow h// \Phi[i]$ can be overwritten by H' (saves space) 7 $h \leftarrow \max\{0, h-1\};$ 8 9 end 10 for i = 1, ..., n do $H[i] \leftarrow H'[A[i]];$ // put values back into suffix array order

In total, the algorithm now produces at most 3n cache misses (as opposed to 4n in Alg. 1). The practical running time of Alg. 2 is reported to be 1.5 times faster than Alg. 1.

4 Lempel-Ziv Compression

4.1 LZ77

Definition 10. Given a text $T = t_1 \dots t_n$, its LZ77-decomposition is defined as a sequence of z strings f_1, \dots, f_z , $f_i \in \Sigma^+$ for all i, such that $T = f_1 f_2 \dots f_z$, and f_i is either a single letter not occurring in $f_1 \dots f_{i-1}$, or the longest factor occurring at least twice in $f_1 f_2 \dots f_i$.

Note that the "overlap" in the definition above exists on purpose, and is not a typo!

We usually describe the LZ77-factorization by a list of z pairs of integers $(\ell_1, p_1), \ldots, (\ell_z, p_z)$ such that either (if $\ell_i > 0$) $f_i = T_{p_i \ldots p_i + \ell_i - 1}$, or (if $\ell_i = 0$) p_i is the (ASCII-)code of the single character f_i . In the former case, a pair (ℓ_i, p_i) can also be interpreted as "copy ℓ_i characters from position p_i ."

Using the suffix tree of T with the fast trie-implementation (approach (6) from Sect. 2), we could compute the factorization greedily in $O(\sum_{i=1}^{z} (|f_i| + \log \sigma)) = O(n + z \log \sigma)$ time. Next, we show how to improve this to optimal O(n) time.

The algorithm consists of the following steps:

- 1. Construct the suffix tree S for T and annotate every internal node v with its string depth d(v).
- 2. Also, annotate every internal node v with s(v), where s(v) is the smallest leaf label in v's subtree.
- 3. Construct an array \tilde{A}^{-1} such that $\tilde{A}^{-1}[j]$ points to the leaf labeled j (similar to the inverse suffix array).
- 4. Mark the root as visited, mark all other nodes as unvisited.
- 5. Call Alg. 3.

To analyse the running time, note that step 1 takes O(n) time (see Sect. 3.2). Using a bottom-up approach, step 2 also takes O(n) time. Steps 3 and 4 are trivially implemented in linear time. Finally, in step 5, each node is **visited** exactly once, and the inner while-loop stops when hitting the first **unvisited**'ed node, so the whole Alg. 3 runs in O(n) time.

4.2 LZ78

Definition 11. Given a text $T = t_1 \dots t_n$, its LZ78-decomposition is defined as a sequence of z strings $f_1, \dots, f_z, f_i \in \Sigma^+$ for all i, such that

- 1. $T = f_1 f_2 \dots f_z$, and
- 2. if $f_1 \dots f_{i-1} = T_{1\dots j-1}$, then f_i is the longest prefix of the suffix T^j such that $f_i = f_k a$ for some k < i and $a \in \Sigma$ (define $f_0 = \epsilon$ to handle the "new character"-case).

We usually describe the LZ78-factorization as a sequence of z (int,char)-tuples $(k_1, a_1), \ldots, (k_z, a_z)$, where the pair (k_i, a_i) is interpreted such that $f_i = f_{k_i} a_i$.

A natural way to calculate the LZ78-factorization would be the use of a *trie*, the so-called *LZ78-trie*. If the text up to position j-1 has already been factorized into $f_1f_2 \ldots f_{i-1} = T_{1\ldots j-1}$, then the LZ78-trie stores all factors f_1, \ldots, f_{i-1} . To find the next factor f_i , one descends greedily as far as possible in the trie to find the longest prefix of suffix T^j that already occurs in the trie (say as factor f_k for some k < i) and then extends the trie by a new leaf (whose incoming

Algorithm 3: O(n)-computation of the LZ77-factorization for $T = t_1 \dots t_n$

1 $j \leftarrow 1, p \leftarrow 1;$ // j: position in T; p: position where next factor begins **2 while** p < n + 1 **do** $v \leftarrow \tilde{A}^{-1}[j];$ 3 // go to leaf labeled jwhile v is unvisited do 4 mark v as visited; 5 6 $v \leftarrow S.parent(v);$ // climb up 7 end if j = p then 8 if v = S.root() then 9 output new LZ77-factor $(0, t_p)$; // case 2: new character $\mathbf{10}$ $p \leftarrow p + 1;$ 11 end 12else 13output new LZ77-factor (d(v), s(v)); // case 1: ''copying'' factor 14 $p \leftarrow p + d(v);$ 15 end 16 end $\mathbf{17}$ ++j;18 19 end

edge is labeled by the character $a \in \Sigma$ following this prefix in the text). Using approach 4 from Sect. 2 (the fastest for *dynamic* tries), this takes $O(\sum_{i=1}^{z} (|f_i| \log n)) = O(n \log n)$ time. Again, we can improve this to O(n) time.

4.2.1 Linear Time Computation of LZ78 (*)

The following linear-time algorithm superimposes the LZ78-trie on top of the suffix tree, circumventing the costly top-down navigation in the trie by employing another data structure. It consists of the following steps:

- 1. Construct the suffix tree S for T and annotate every node v with its string depth d(v), and the number e(v) of characters on v's incoming edge (note d(v) = 0 = e(v) if v = S.root()).
- 2. Initialize a counter c(v) = 0 at every node v.
- 3. Construct an array \tilde{A}^{-1} such that $\tilde{A}^{-1}[j]$ points to the leaf labeled j (similar to the inverse suffix array).
- 4. Compute a *level ancestor* data structure for S. Such a data structure prepares the tree S such that the following queries can later be answered in O(1) time: given a node v and an integer $x \ge 0$, LA(v, x) returns the ancestor u of v at depth x (node depth, not string depth!). For example, LA(v, 0) returns the root node for every v, and if $v \ne S.root()$, LA(v, 1) returns the child of the root on the path to v. A data structure for level ancestor queries is described in the exercises.
- 5. Call Alg. 4.

The above algorithm does not output the factors as (int-char)-pairs (k_i, a_i) , but we saw in the lecture that it is easy to augment the algorithm to do exactly this.

Algorithm 4: O(n)-computation of the LZ78-factorization for $T = t_1 \dots t_n$

// j:position in ${\cal T}$ 1 $j \leftarrow 1;$ **2 while** j < n + 1 **do** $v \leftarrow \tilde{A}^{-1}[j];$ // go to leaf labeled j3 $u \leftarrow S.root();$ 4 // x always holds the tree depth of u $x \leftarrow 0$: 5 6 while c(u) = e(u) do ++x;7 $u \leftarrow LA(v, x);$ // climb down 8 end 9 // increase counter aka append new factor to LZ78-trie ++c(u); $\mathbf{10}$ $j \leftarrow j + d(S.parent(u)) + c(u);$ // advance in text 11 12 end

4.3 Searching in Suffix Arrays

4.3.1 Exact Searches

- G. Navarro, V. Mäkinen: *Compressed Full-Text Indexes*. ACM Computing Surveys **39**(1), Article Article No. 2, 2007. Section 3.3.
- E. Ohlebusch: Bioinformatics Algorithms: Sequence Analysis, Genome Rearrangements, and Phylogenetic Reconstruction. Oldenbusch Verlag, 2013. Chapter 5.1.3.

We can use a plain suffix array A to search for a pattern P, using the ideas of binary search, since the suffixes in A are sorted lexicographically and hence the occurrences of P in T form an interval in A. The algorithm below performs two binary searches. The first search locates the starting position s of P's interval in A, and the second search determines the end position r. A counting query returns r-s+1, and a reporting query returns the numbers $A[s], A[s+1], \ldots, A[r]$.

Note that both while-loops in Alg. 5 make sure that either l is increased or r is decreased, so they are both guaranteed to terminate. In fact, in the first while-loop, r always points one position *behind* the current search interval, and r is *decreased* in case of equality (when $P = T_{A[q]...\min\{A[q]+m-1,n\}}$). This makes sure that the first while-loop finds the *leftmost* position of P in A. The second loop works symmetrically. Note further that in the second while-loop it is enough to check for lexicographical equality, as the whole search is done in the interval of Awhere all suffixes are lexicographically no less than P.

Theorem 8. The suffix array allows to answer counting queries in $O(m \log n)$ time, and reporting queries in $O(m \log n + |O_P|)$ time.

4.3.2 Accelerated Search in Suffix Arrays

The simple binary search (Alg. 5) may perform many unnecessary character comparisons, as in every step it compares P from scratch. With the help of the LCP-function for arbitrary suffixes, defined by

$$LCP(i,j) = H[RMQ_H(A^{-1}[i], A^{-1}[j])] \text{ with } RMQ_H(l,r) = \operatorname{argmin}\{H[x] : l \le x \le r\},\$$

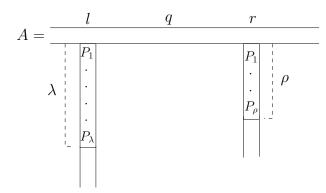
Algorithm 5: function $SAsearch(P_{1...m})$

1 $l \leftarrow 1; r \leftarrow n+1;$ 2 while l < r do $q \leftarrow \lfloor \frac{l+r}{2} \rfloor;$ 3 if $P >_{\text{lex}} T_{A[q]...\min\{A[q]+m-1,n\}}$ then $\mathbf{4}$ $l \leftarrow q+1;$ $\mathbf{5}$ 6 else $| r \leftarrow q;$ 7 end 8 9 end 10 $s \leftarrow l; l--; r \leftarrow n;$ 11 while l < r do $q \leftarrow \left\lceil \frac{l+r}{2} \right\rceil;$ 12if $P = \operatorname{lex} T_{A[q]\dots\min\{A[q]+m-1,n\}}$ then $\mathbf{13}$ $l \leftarrow q;$ $\mathbf{14}$ $\mathbf{15}$ else $| r \leftarrow q - 1;$ $\mathbf{16}$ \mathbf{end} $\mathbf{17}$ 18 end **19** return [s, r];

we can improve the search in suffix arrays from $O(m \log n)$ to $O(m + \log n)$ time. The idea is to remember the number of matching characters of P with $T_{A[l]...n}$ and $T_{A[r]...n}$, if [l:r] denotes the current interval of the binary search procedure. Let λ and ρ denote these numbers,

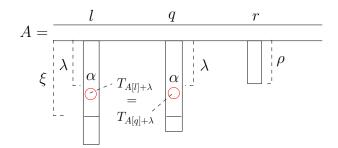
$$\lambda = \text{LCP}(P, T_{A[l]\dots n}) \text{ and } \rho = \text{LCP}(P, T_{A[r]\dots n}).$$

Initially, both λ and ρ are 0. Let us consider an iteration of the first while-loop in function SAsearch(P), where we wish to determine whether to continue in [l:q] or [q,r]. (Alg. 5 would actually continue searching in [q+1,r] in the second case, but this minor improvement is not possible in the accelerated search.) We are in the following situation:



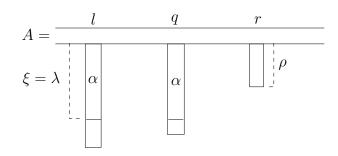
Without loss of generality, assume $\lambda \geq \rho$ (otherwise swap). We then look up $\xi = lcp(A[l], A[q])$ as the longest common prefix of the suffixes $T_{A[l]...n}$ and $T_{A[q]...n}$. We look at three different cases:

1.
$$\xi > \lambda$$



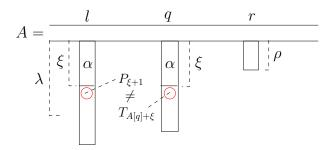
Because $P_{\lambda+1} >_{\text{lex}} T_{A[l]+\lambda} = T_{A[q]+\lambda}$, we know that $P >_{\text{lex}} T_{A[q]\dots n}$, and can hence set $l \leftarrow q$, and continue the search without any character comparison. Note that ρ and in particular λ correctly remain unchanged.

2. $\xi = \lambda$



In this case we continue comparing $P_{\lambda+1}$ with $T_{A[q]+\lambda}$, $P_{\lambda+2}$ with $T_{A[q]+\lambda+1}$, and so on, until P is matched completely, or a mismatch occurs. Say we have done this comparison up to $P_{\lambda+k}$. If $P_{\lambda+k} >_{\text{lex}} T_{A[q]+\lambda+k-1}$, we set $l \leftarrow q$ and $\lambda \leftarrow k-1$. Otherwise, we set $r \leftarrow q$ and $\rho \leftarrow k-1$.

3.
$$\xi < \lambda$$



First note that $\xi \geq \rho$, as LCP $(A[l], A[r]) \geq \rho$, and $T_{A[q]...n}$ lies lexicographically between $T_{A[l]...n}$ and $T_{A[r]...n}$. So we can set $r \leftarrow q$ and $\rho \leftarrow \xi$, and continue the binary search without any character comparison.

This algorithm either halves the search interval (case 1 and 3) without any character comparison, or increases either λ or ρ for each successful character comparison. Because neither λ nor ρ are ever decreased, and the search stops when $\lambda = \rho = m$, we see that the total number of character comparisons (= total work of case 2) is O(m). So far we have proved the following theorem:

Theorem 9. Together with the LCP-Array H and RMQ-information on H, the suffix array supports counting and reporting queries in $O(m+\log n)$ and $O(m+\log n+|O_P|)$ time, respectively (recall that O_P is the set of occurrences of P in T).

5 Range Minimum Queries

Range Minimum Queries (RMQs) are a versatile tool for many tasks in exact and approximate pattern matching, as we shall see at various points in this lecture. They ask for the position of the minimum element in a specified sub-array, formally defined as follows.

Definition 12. Given an array H[1,n] of n integers (or any other objects from a totally ordered universe) and two indices $1 \le i \le j \le n$, $\operatorname{RMQ}_H(i,j)$ is defined as the position of the minimum in H's sub-array ranging from i to j, in symbols: $\operatorname{RMQ}_H(i,j) = \operatorname{argmin}_{i < k < j} H[k]$.

We often omit the subscript H if the array under consideration is clear from the context.

Of course, an RMQ can be answered in a trivial manner by scanning H[i, j] (H's sub-array ranging from position i to j) for the minimum each time a query is posed. In the worst case, this takes O(n) query time.

However, if H is static and known in advance, and there are several queries to be answered online, it makes sense to *preprocess* H into an auxiliary data structure (called *index* or *scheme*) that allows to answer future queries faster. As a simple example, we could precompute all possible $\binom{n+1}{2}$ RMQs and store them in a table M of size $O(n^2)$ — this allows to answer future RMQs in O(1) time by a single lookup at the appropriate place in M.

We will show in this section that this naive approach can be dramatically improved, as the following proposition anticipates:

Proposition 10. An array of length n can be preprocessed in time O(n) such that subsequent range minimum queries can be answered in optimal O(1) time.

5.1 O(1)-RMQs with $O(n \log n)$ Space

We already said that with $O(n^2)$ space, O(1)-RMQs are easy to realize by simply storing the answers to all possible RMQs in a two-dimensional table of size $n \times n$. We show in this section a little trick that lowers the space to $O(n \log n)$.

The basic idea is that it suffices to precompute the answers only for query lengths that are a *power of 2*. This is because an arbitrary query $\operatorname{RMQ}_D(l,r)$ can be decomposed into two overlapping sub-queries of equal length 2^h with $h = \lfloor \log_2(r-l+1) \rfloor$:

$$m_1 = \text{RMQ}_D(l, l+2^h-1)$$
 and $m_2 = \text{RMQ}_D(r-2^h+1, r)$

The final answer is then given by $\operatorname{RMQ}_D(l,r) = \operatorname{argmin}_{\mu \in \{m_1,m_2\}} D[\mu]$. This means that the precomputed queries can be stored in a two-dimensional table $M[1,n][1,\lfloor \log_2 n \rfloor]$, such that

$$M[x][h] = \operatorname{RMQ}_D(x, x + 2^h - 1)$$

whenever $x + 2^h - 1 \le n$. Thus, the size of M is $O(n \log n)$. With the identity

$$\begin{split} M[x][h] &= \operatorname{RMQ}_D(x, x + 2^h - 1) \\ &= \operatorname{argmin}\{D[i] : i \in \{x, \dots, x + 2^h - 1\}\} \\ &= \operatorname{argmin}\{D[i] : i \in \{\operatorname{RMQ}_D(x, x + 2^{h-1} - 1), \operatorname{RMQ}_D(x + 2^{h-1}, x + 2^h - 1)\}\} \\ &= \operatorname{argmin}\{D[i] : i \in \{M[x][h - 1], M[x + 2^{h-1}][h - 1]\}\} \;, \end{split}$$

we can use dynamic programming to fill M in optimal $O(n \log n)$ time.

5.2 Linear Equivalence of RMQs and LCAs

Recall the definition of range minimum queries (RMQs): $\operatorname{RMQ}_D(\ell, r) = \operatorname{argmin}_{\ell \leq k \leq r} D[k]$ for an array D[1, n] and two indices $1 \leq \ell \leq r \leq n$. We show in this section that a seemingly unrelated problem, namely that of computing *lowest common ancestors* (LCAs) in static rooted trees, can be reduced quite naturally to RMQs.

Definition 13. Given a rooted tree T with n nodes, $LCA_T(v, w)$ for two nodes v and w denotes the unique node ℓ with the following properties:

- 1. Node ℓ is an ancestor of both v and w.
- 2. No descendant of ℓ has property (1).

Node ℓ is called the lowest common ancestor of v and w.

The reduction of an LCA-instance to an RMQ-instance works as follows:

- Let r be the root of T with children u_1, \ldots, u_k .
- Define T's inorder tree walk array I = I(T) recursively as follows:
 - If k = 0, then I = [r].
 - If k = 1, then $I = I(T_{u_1}) \circ [r]$.
 - Otherwise, $I = I(T_{u_1}) \circ [r] \circ I(T_{u_2}) \circ [r] \circ \cdots \circ [r] \circ I(T_{u_k})$, where " \circ " denotes array concatenation. Recall that T_v denotes T's subtree rooted at v.
- Define T's depth array D = D(T) (of the same length as I) such that D[i] equals the tree-depth of node I[i].
- Augment each node v in T with a "pointer" p_v to an arbitrary occurrence of v in I ($p_v = j$ only if I[j] = v).

Lemma 11. The length of I (and of D) is between n (inclusively) and 2n (exclusively).

Proof. By induction on n.

n = 1: The tree T consists of a single leaf v, so I = [v] and |I| = 1 < 2n.

 $\leq n \rightarrow n+1$: Let r be the root of T with children u_1, \ldots, u_k . Let n_i denote the number of nodes in T_{u_i} . Recall $I = I(T_{u_1}) \circ [r] \circ \cdots \circ [r] \circ I(T_{u_k})$. Hence,

$$\begin{aligned} |I| &= \max(k-1,1) + \sum_{1 \le i \le k} |I(T_{u_i})| \\ &\le \max(k-1,1) + \sum_{1 \le i \le k} (2n_i - 1) \qquad \text{(by the induction hypothesis)} \\ &= \max(k-1,1) - k + 2 \sum_{1 \le i \le k} n_i \\ &\le 1 + 2 \sum_{1 \le i \le k} n_i \\ &= 1 + 2(n-1) \\ &< 2n . \quad \Box \end{aligned}$$

Here comes the desired connection between LCA and RMQ:

Lemma 12. For any pair of nodes v and w in T, $LCA_T(v, w) = I[RMQ_D(p_v, p_w)]$.

Proof. Consider the inorder tree walk I = I(T) of T. Assume $p_v \leq p_w$ (otherwise swap). Let ℓ denote the LCA of v and w, and let u_1, \ldots, u_k be ℓ 's children. Look at

$$I(T_{\ell}) = I(T_{u_1}) \circ \cdots \circ I(T_{u_x}) \circ [\ell] \circ \cdots \circ [\ell] \circ I(T_{u_y}) \circ \cdots \circ I(T_{u_k})$$

such that $v \in T_{u_x}$ and $w \in T_{u_y}$ ($v = \ell$ or $w = \ell$ can be proved in a similar manner).

Note that $I(T_{\ell})$ appears in I exactly the same order, say from a to b: $I[a, b] = I(T_{\ell})$. Now let d be the tree depth of ℓ . Because ℓ 's children u_i have a greater tree depth than d, we see that D attains its minima in the range [a, b] only at positions i where the corresponding entry I[i] equals ℓ . Because $p_v, p_w \in [a, b]$, and because the inorder tree walk visits ℓ between u_x and u_y , we get the result.

To summarize, if we can solve RMQs in O(1) time using O(n) space, we also have a solution for the LCA-problem within the same time- and space-bounds.

5.2.1 Reverse Direction

Interestingly, this reduction also works the other way around: a linear-space data structure for O(1) LCAs implies a linear-space data structure for O(1) RMQs. To this end, we need the concept of Cartesian Trees:

Definition 14. Let A[1,n] be an array of size n. The Cartesian Tree C(A) of A is a labelled binary tree, recursively defined as follows:

- Create a root node r and label it with $p = \operatorname{argmin}_{1 \le i \le n} A[i]$.
- The left and right children of r are the roots of the Cartesian Trees C(A[1, p-1]) and C(A[p+1, n]), respectively (if existent).

Constructing the Cartesian Tree according to this definition requires $O(n^2)$ time (scanning for the minimum in each recursive step), or maybe $O(n \log n)$ time after an initial sorting of A. However, there is also a linear time **algorithm** for constructing C(A), which we describe next.

Let C_i denote the Cartesian Tree for A[1, i]. Tree C_1 just consists of a single node r labelled with 1. We now show how to obtain C_{i+1} from C_i . Let the *rightmost path* of C_i be the path v_1, \ldots, v_k in C_i , where v_1 is the root, and v_k is the node labelled i. Let l_i be the label of node v_i for $1 \le i \le k$.

To get C_{i+1} , climb up the rightmost path (from v_k towards the root v_1) until finding the first node v_y where the corresponding entry in A is not larger than A[i+1]:

$$A[l_y] \leq A[i+1]$$
, and $A[l_z] > A[i+1]$ for all $y < z \leq k$.

Then insert a new node w as the right child of v_y (or as the root, if v_y does not exist), and label w with i + 1. Node v_{y+1} becomes the left child of w. This gives us C_{i+1} .

The linear running time of this algorithm can be seen by the following amortized argument: each node is inserted onto the rightmost path exactly once. All nodes on the rightmost path (except the last, v_y) traversed in step i are removed from the rightmost path, and will never be traversed again in steps j > i. So the running time is proportional to the total number of removed nodes from the rightmost path, which is O(n), because we cannot remove more nodes than we insert.

How is the Cartesian Tree related to RMQs?

Lemma 13. Let A and B be two arrays with equal Cartesian Trees. Then $\operatorname{RMQ}_A(\ell, r) = \operatorname{RMQ}_B(\ell, r)$ for all $1 \leq \ell \leq r \leq n$.

Proof. By induction on n.

- n = 1: $\mathcal{C}(A) = \mathcal{C}(B)$ consists of a single node labelled 1, and $\operatorname{RMQ}(1,1) = 1$ in both arrays.
- $\leq n \rightarrow n + 1$: Let v be the root of $\mathcal{C}(A) = \mathcal{C}(B)$ with label μ . By the definition of the Cartesian Tree,

$$\operatorname*{argmin}_{1 \le k \le n} A[k] = \mu = \operatorname*{argmin}_{1 \le k \le n} B[k] . \tag{1}$$

Because the left (and right) children of $\mathcal{C}(A)$ and $\mathcal{C}(B)$ are roots of the same tree, this implies that the Cartesian Trees $\mathcal{C}(A[1, \mu - 1])$ and $\mathcal{C}(B[1, \mu - 1])$ (and $\mathcal{C}(A[\mu + 1, n])$) and $\mathcal{C}(B[\mu + 1, n])$) are equal. Hence, by the induction hypothesis,

$$\operatorname{RMQ}_{A}(\ell, r) = \operatorname{RMQ}_{B}(\ell, r) \forall 1 \le \ell \le r < \mu, \text{ and } \operatorname{RMQ}_{A}(\ell, r) = \operatorname{RMQ}_{B}(\ell, r) \forall \mu < \ell \le r \le n.$$
(2)

In total, we see that $\operatorname{RMQ}_A(\ell, r) = \operatorname{RMQ}_B(\ell, r)$ for all $1 \leq \ell \leq r \leq n$, because a query must either contain position μ (in which case, by (1), μ is the answer to both queries), or it must be completely to the left/right of μ (in which case (2) gives what we want).

5.3 O(1)-RMQs with O(n) Space

We divide the input array D into blocks B_1, \ldots, B_m of size $s := \frac{\log_2 n}{4}$ (where $m = \lceil \frac{n}{s} \rceil$ denotes the number of blocks): $B_1 = D[1, s], B_2 = D[s + 1, 2s]$, and so on. The reason for this is that any query $\text{RMQ}_D(l, r)$ can be decomposed into at most three non-overlapping sub-queries:

- At most one query spanning exactly over several blocks.
- At most two queries completely inside of a block.

We formalize this as follows: Let $i = \lceil \frac{l}{s} \rceil$ and $j = \lceil \frac{r}{s} \rceil$ be the block numbers where l and r occur, respectively. If i = j, then we only need to answer one in-block-query to obtain the final result. Otherwise, $\operatorname{RMQ}_D(l, r)$ is answered by $\operatorname{RMQ}_D(l, r) = \operatorname{argmin}_{\mu \in \{m_1, m_2, m_3\}} D[\mu]$, where the m_i 's are obtained as follows:

- $m_1 = \operatorname{RMQ}_D(l, is)$
- $m_2 = \operatorname{RMQ}_D(is+1, (j-1)s)$ (only necessary if j > i+1)
- $m_3 = \text{RMQ}_D((j-1)s+1, r)$

We first show how to answer queries spanning exactly over several blocks (i.e., finding m_2).

5.3.1 Queries Spanning Exactly over Blocks

Define a new array D'[1,m], such that D'[i] holds the minimum inside of block B_i : $D'[i] = \min_{(i-1)s < j \le is} D[j]$. We then prepare D' for constant-time RMQs with the algorithm from Sect. 5.1, using

$$O(m\log m) = O(\frac{n}{s}\log(\frac{n}{s})) = O(\frac{n}{\log n}\log\frac{n}{\log n}) = O(n)$$

space.

We also define a new array W[1, m], such that W[i] holds the position where D'[i] occurs in D: $W[i] = \operatorname{argmin}_{(i-1)s < j \le is} D[j]$. A query of the form $\operatorname{RMQ}_D(is+1, (j-1)s)$ is then answered by $W[\operatorname{RMQ}_{D'}(i+1, j-1)]$.

5.3.2 Queries Completely Inside of Blocks

We are left with answering "small" queries that lie completely inside of blocks of size s. These are actually more complicated to handle than the "long" queries from Sect. 5.3.1.

As a consequence of Lemma 13, we only have to precompute in-block RMQs for blocks with different Cartesian Trees, say in a table called P. But how do we know in O(1) time where to look up the results for block B_i ? We need to store a "number" for each block in an array T[1, m], such that T[i] gives the corresponding row in the lookup-table P.

Lemma 14. A binary tree T with s nodes can be represented uniquely in 2s + 1 bits.

Proof. We first label each node in T with a '1' (these are not the same labels as for the Cartesian Tree!). In a subsequent traversal of T, we add "missing children" (labelled '0') to every node labelled '1', such that in the resulting tree T' all leaves are labelled '0'. We then list the 0/1-labels of T' level-wise (i.e., first for the root, then for the nodes at depth 1, then for depth 2, etc.). This uses 2s + 1 bits, because in a binary tree without nodes of out-degree 1, the number of leaves equals the number of internal nodes plus one.

It is easy to see how to reconstruct T from this sequence. Hence, the encoding is unique. \Box So we perform the following steps:

- 1. For every block B_i , we compute the bit-encoding of $\mathcal{C}(B_i)$ and store it in T[i]. Because $s = \frac{\log n}{4}$, every bit-encoding can be stored in a single computer word.
- 2. For every *possible* bit-vector t of length 2s + 1 that describes a binary tree on s nodes, we store the answers to all RMQs in the range [1, s] in a table:

 $P[t][l][r] = \operatorname{RMQ}_B(l,r)$ for some array B of size s whose Cartesian Tree has bit-encoding t

Finally, to answer a query $\operatorname{RMQ}_D(l, r)$ which is completely contained within a block $i = \lceil \frac{l}{s} \rceil = \lceil \frac{r}{s} \rceil$, we simply look up the result in P[T[i]][l - (i-1)s][r - (i-1)s].

To analyze the space, we see that T occupies $m = n/\log n = O(n)$ words. It is perhaps more surprising that also P occupies only a linear number of words, namely order of

$$2^{2s} \cdot s \cdot s = \sqrt{n} \cdot \log^2 n = O(n)$$

Construction time of the data structures is O(ms) = O(n) for T, and $O(2^{2s} \cdot s \cdot s \cdot s) = O(\sqrt{n} \cdot \log^3 n) = O(n)$ for P (the additional factor s accounts for finding the minimum in each precomputed query interval).

This finishes the description of the algorithm.

6 The Burrows Wheeler Transformation

The Burrows-Wheeler Transformation was originally invented in the 90's for text *compression*. About ten years later, it was noted that it is also a very useful tool in text *indexing*.

6.1 The Transformation

Definition 15. Let $T = t_1 t_2 \dots t_n$ be a text of length n, where $t_n =$ \$ is a unique character lexicographically smaller than all other characters in Σ . Then the *i*-th cyclic shift of T is $T_{i\dots n}T_{1\dots i-1}$. We denote it by $T^{(i)}$.

Example 1.

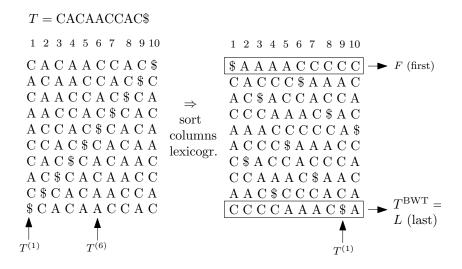
$$T = CACAACCAC$$

 $T^{(6)} = CCAC$

The Burrows-Wheeler-Transformation (BWT) is obtained by the following steps:

- 1. Write all cyclic shifts $T^{(i)}$, $1 \le i \le n$, column-wise next to each other.
- 2. Sort the columns lexicographically.
- 3. Output the last row L. This is the Burrows-Wheeler-Transformation.

Example 2.



We use the letter L to denote the BWT since it is the last row in the sorted matrix. Similarly, we use F to denote the first row in the sorted matrix.

- Every row in the BWT-matrix is a permutation of the characters in T.
- Row F is a sorted list of all characters in T.
- In row L, similar characters are grouped together. This is why L can be compressed more easily than T, as we shall see later.

6.2 Construction of the BWT

The BWT-matrix need *not* to be constructed *explicitly* in order to obtain the BWT L. Since T is terminated with the special character , which is lexicographically smaller than any $a \in \Sigma$, the shifts $T^{(i)}$ are sorted exactly like T's suffixes. Because the last row consists of the characters *preceding* the corresponding suffixes, we have

$$L[i] = t_{A[i]-1}$$

where A denotes again T's suffix array, and t_0 is defined to be t_n (read T cyclically!). Because the suffix array can be constructed in linear time (Thm. 4), we get:

Theorem 15. The BWT of a text length-n text over an integer alphabet can be constructed in O(n) time.

Example 3.

6.3 The Reverse Transformation

The amazing property of the BWT is that it is not a random permutation of T's letters, but that it can be *transformed back* to the original text T. For this, we need the following definition:

Definition 16. Let F and L be the strings resulting from the BWT. Then the last-to-front mapping LF is a permutation of [1, n], defined by

$$LF(i) = j \iff A[j] = A[i] - 1$$
.

Thus, LF(i) tells us the position in F where L[i] occurs.

Example 4.

$$T = CACAACCAC$$

$$1 2 3 4 5 6 7 8 9 10$$

$$\$ A A A A C C C C C C \longrightarrow F (first)$$

$$C A C C C \$ A A A C$$

$$A C \$ A C C A C C A$$

$$C C C A A A C \$ A C$$

$$A A C C C C C C A \$$$

$$A C C C C C A A A C \$$$

$$A C C C C C A A A C C$$

$$C \$ A C C C C C A \$$$

$$A C C C C C A A A C C$$

$$C \$ A C C C C C A C A$$

$$C C C A A A C \$ A A C$$

$$A A C \$ C C C C A C A$$

$$C C C A A A C \$ A A C$$

$$A A C \$ C C C C A C A$$

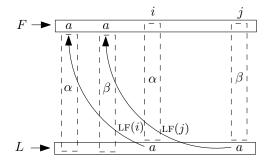
$$C C C C A A A C \$ A A$$

$$C C C C C A A A C \$ A$$

$$C C C C C A A A C \$ A$$

$$LF = 6 7 8 9 2 3 4 10 1 5$$

Observation 3. Equal characters preserve the same order in F and L. That is, if L[i] = L[j] and i < j, then LF(i) < LF(j). To see why this is so, recall that the BWT-matrix is sorted lexicographically. Because both the LF(i) 'th and the LF(j)'th column start with the same character a = L[i] = L[j], they must be sorted according to what follows this character a, say α and β . But since i < j, we know $\alpha <_{lex} \beta$, hence LF(i) < LF(j).



This observation allows us to compute the LF-mapping without knowing the suffix array of T. Using LF, we can recover $T = t_1 t_2 \dots t_n$ from right to left: we know that $t_n =$ \$, and the corresponding cyclic shift $T^{(n)}$ appears in column 1 in the BWT. Hence, $t_{n-1} = L[1]$. Shift $T^{(n-1)}$ appears in column LF(1), and thus $t_{n-2} = L[LF(1)]$. This continues until the whole text has been recovered:

$$t_{n-i} = L[\underbrace{\mathrm{LF}(\mathrm{LF}(\dots(\mathrm{LF}(1))\dots))}_{i-1 \text{ applications of LF}}]$$

Example 5.

$$T_n = \begin{cases} T_n = \\ L[1] = C \Rightarrow T_{n-1} = \\ C \\ L[6] = C \Rightarrow T_{n-2} = \\ L[3] = C \Rightarrow T_{n-3} = \\ C \\ L[8] = C \Rightarrow T_{n-4} = \\ C \\ L[10] \text{ etc.} \end{cases}, k = LF(3) = 8 \\ C \\ k = LF(3) = 8 \\ C \\ k = LF(8) = 10 \\ T \text{ reversed} \end{cases}$$

6.4 Compression

Storing the BWT L plainly needs the same space as storing the original text T. However, because equal characters are grouped together in L, we can compress it in a second stage.

We can directly exploit that L consists of many equal-letter runs. Each such run a^{ℓ} can be encoded as a pair (a, ℓ) with $a \in \Sigma, \ell \in [1, n]$. This is known as *run-length encoding*.

Example 6.

$$T^{\rm BWT} = \frac{1\ 2\ 3\ 4\ 5\ 6\ 7\ 8\ 9\ 10}{\rm CCCCAAAC\$A}$$

$$\Rightarrow$$
 RLE $(T^{\text{BWT}}) = (C,4), (A,4), (C,1), (\$,1), (A,1)$

A different possibility for compression is to proceed in two steps: first, we perform a moveto-front encoding of the BWT. Then, we review different methods for compressing the output of the move-to-front algorithm using a 0-order compressor. Both steps are explained in the following sections.

6.4.1 Move-to-front (MTF)

- Initialize a list Y containing each character in Σ in alphabetic order.
- In a left-to-right scan of L (i = 1, ..., n), compute a new array R[1, n]:
 - Write the position of character L[i] in Y to R[i].
 - Move character L[i] to the front of Y.

MTF is easy to reverse.

Observation 4. *MTF* produces "many small" numbers for equal characters that are "close together" in the BWT L. These can be compressed using an order-0 compressor, as explained next.

6.4.2 0-Order Compression

We looked at Huffman-, unary-, Elias- γ and Elias- δ codes, but found that Huffman is definitely the best choice in this setting.

7 Backwards Search and FM-Indices

We are now going to explore how the BW-transformed text is helpful for (indexed) pattern matching. Indices building on the BWT are called FM-indices, most likely in honor of their inventors P. Ferragina and G. Manzini.

7.1 Model of Computation and Space Measurement

For the rest of this lecture, we work with the *word-RAM* model of computation. This means that we have a processor with registers of *width* w (usually w = 32 or w = 64), where usual arithmetic operations (additions, shifts, comparisons, etc.) on w-bit wide words can be computed in constant time. Note that this matches all current computer architectures. We further assume that n, the input size, satisfies $n \leq 2^w$, for otherwise we could not even address the whole input.

From now on, we measure the space of all data structures in *bits* instead of words, in order to be able to differentiate between the various text indexes. For example, an array of n numbers from the range [1, n] occupies $n\lceil \log n \rceil$ bits, as each array cell stores a binary number consisting of $\lceil \log n \rceil$ bits. As another example, a length-n text over an alphabet of size σ occupies $n\lceil \log \sigma \rceil$ bits. In this light, all text indexes we have seen so far (suffix trees, suffix arrays, suffix trays) occupy $O(n \log n + n \log \sigma)$ bits. Note that the difference between $\log n$ and $\log \sigma$ can be quite large, e.g., for the human genome with $\sigma = 4$ and $n = 3.4 \times 10^9$ we have $\log \sigma = 2$, whereas $\log n \approx 32$. So the suffix array occupies about 16 times more memory than the genome itself!

7.2 Backward Search

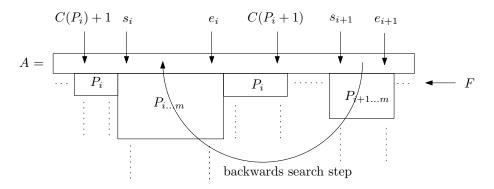
This section describes how the Burrows-Wheeler-Transformation can be used as an *index* on the text. We first focus our attention on the *counting problem* (p. 4); i.e., on finding the number of occurrences of a pattern $P_{1...m}$ in $T_{1...n}$.

We define two functions that are needed by the backwards-search algorithm.

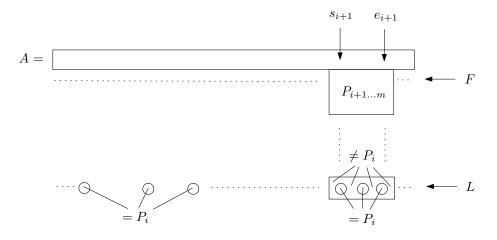
- C(a) denotes the number of occurrences in T of characters lexicographically smaller than $a \in \Sigma$.
- $\operatorname{rank}_a(L,i)$ denotes the number of occurrences of the letter $a \in \Sigma$ in L[1,i].

The C-function can be stored as a plain array, using $\sigma \lceil \log n \rceil$ bits, which is o(n) bits if $\sigma = o(n/\log \sigma)$. Solutions for rank will be given in Sect. 7.4.

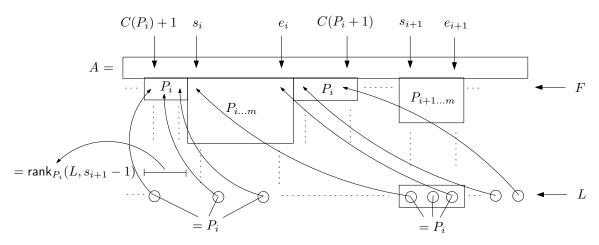
Our aim is identify the interval of P in A by searching P from right to left (= backwards). To this end, suppose we have already matched $P_{i+1...m}$, and know that the suffixes starting with $P_{i+1...m}$ form the interval $[s_{i+1}, e_{i+1}]$ in A. In a backwards search step, we wish to calculate the interval $[s_i, e_i]$ of $P_{i...m}$. First note that $[s_i, e_i]$ must be a sub-interval of $[C(P_i) + 1, C(P_i + 1)]$, where $(P_i + 1)$ denotes the character that follows P_i in Σ .



So we need to identify, among those suffixes starting with P_i , those which continue with $P_{i+1...m}$. Looking at row L in the range from s_{i+1} to e_{i+1} , we see that there are exactly $e_i - s_i + 1$ many positions $j \in [s_{i+1}, e_{i+1}]$ where $L[j] = P_i$.



From the BWT decompression algorithm, we know that characters preserve the same order in F and L. Hence, if there are x occurrences of P_i before s_{i+1} in L, then s_i will start x positions behind $C(P_i) + 1$. This x is given by $\operatorname{rank}_{P_i}(L, s_{i+1} - 1)$. Likewise, if there are y occurrences of P_i within $L[s_{i+1}, e_{i+1}]$, then $e_i = s_i + y - 1$. Again, y can be computed from the rank-function.



This gives rise to the following, elegant algorithm for backwards search:

Algorithm 6: function backwards-search $(P_{1...m})$

```
1 s \leftarrow 1; e \leftarrow n;

2 for i = m \dots 1 do

3 | s \leftarrow C(P_i) + \operatorname{rank}_{P_i}(L, s - 1) + 1;

4 | e \leftarrow C(P_i) + \operatorname{rank}_{P_i}(L, e);

5 | \text{if } s > e \text{ then}

6 | | \operatorname{return "no match"};

7 | \text{ end}

8 end

9 return [s, e];
```

The reader should compare this to the "normal" binary search algorithm in suffix arrays. Apart from matching backwards, there are two other notable deviations:

1. The suffix array A is not accessed during the search.

2. There is no need to access the input text T.

Hence, T and A can be deleted once the BWT L has been computed. It remains to show how array C and the rank-function are implemented. Array C is actually very small and can be stored plainly using $\sigma \log n$ bits.¹ For rank, we have several options that are explored in the rest of this chapter. This is where the different *FM*-Indices deviate from each other. In fact, we will see that there is a natural trade-off between time and space: using more space leads to a faster computation of the rank-values, while using less space implies a higher query time.

Theorem 16. With backwards search, we can solve the counting problem in $O(m \cdot t_{\mathsf{rank}})$ time, where t_{rank} denotes the time to answer an $\mathsf{rank}_a(L, \cdot)$ -query for $a \in \Sigma$.

7.3 First Ideas for Implementing rank

For answering $\operatorname{rank}_{a}(L, i)$, there are at least the following two extreme possibilities:

- 1. Scan L every time a rank-query has to be answered. This occupies no space, but needs O(n) time for answering a single rank-query, leading to a total query time of O(mn) for backwards search.
- 2. Store all answers to $\operatorname{rank}_a(L, i)$ in a two-dimensional table. This table occupies $O(n\sigma \log n)$ bits of space, but allows constant-time rank_a -queries. Total time for backwards search is *optimal* O(m).

For a more *more practical implementation* between these two extremes, let us do the following: For each character $a \in \Sigma$, store an *indicator* bit vector $B_a[1, n]$ such that $B_a[i] = 1$ iff L[i] = a. Then

$$\operatorname{rank}_a(L,i) = \operatorname{rank}_1(B_a,i)$$
.

We shall see presently that a bit-vector B, together with additional information for constanttime rank₁-operations, can be stored in n + o(n) bits. Hence, the total space for all σ indicator bit vectors is $\sigma n + o(\sigma n)$ bits.

Theorem 17. With backwards search and constant-time rank_1 operations on bit-vectors, we can answer counting queries in optimal O(m) time. The space (in bits) is $n \log \sigma + \sigma \log n + \sigma n + o(\sigma n)$.

Note that for *reporting* queries, we still need the suffix array to output the values in A[s, e] after the backwards search.

Example 7.

$$L = CCCCAAAC$A$$

$$B_{\$} = 000000010$$

$$B_{A} = 0000111001$$

$$B_{C} = 1111000100$$

¹More precisely, we should say $\sigma \lceil \log n \rceil$ bits, but we will usually omit floors and ceilings from now on.

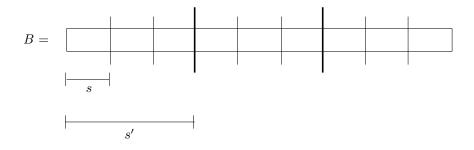
7.4 Compact Data Structures on Bit Vectors

We now show that a bit-vector B of length n can be augmented with a data structure of size o(n) bits such that rank-queries can be answered in O(1) time. First note that

$$\mathsf{rank}_0(B,i) = i - \mathsf{rank}_1(B,i) \; ,$$

so considering $rank_1$ will be enough.

We conceptually divide the bit-vector B into blocks of length $s := \lfloor \frac{\log n}{2} \rfloor$ and super-blocks of length $s' := s^2 = \Theta(\log^2 n)$.



The idea is to *decompose* a $rank_1$ -query into 3 sub-queries that are aligned with the block- or super-block-boundaries. To this end, we store three types of arrays:

1. For all of the $\lfloor \frac{n}{s'} \rfloor$ super-blocks, M'[i] stores the number of 1's from B's beginning up to the end of the *i*'th superblock. This table needs order of

$$\underbrace{n/s'}_{\text{#superblocks}} \times \underbrace{\log n}_{\text{value from } [1,n]} = O\left(\frac{n}{\log n}\right) = o(n)$$

bits.

2. For all of the $\lfloor \frac{n}{s} \rfloor$ blocks, M[i] stores the number of 1's from the beginning of the superblock in which block *i* is contained up to the end of the *i*'th block. This needs order of

$$\underbrace{n/s}_{\text{\#blocks}} \times \underbrace{\log s'}_{\text{value from } [1,s']} = O\left(\frac{n\log\log n}{\log n}\right) = o(n)$$

bits of space.

#

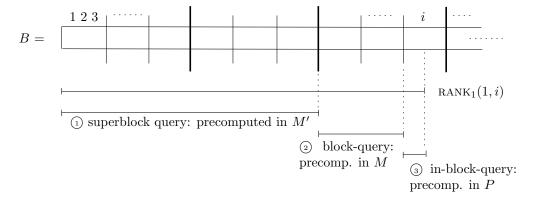
3. For all bit-vectors V of length s and all $1 \le i \le s$, P[V][i] stores the number of 1-bits in V[1, i]. Because there are only $2^s = 2^{\frac{\log n}{2}}$ such vectors V, the space for table P is order of

$$\underbrace{2^{\frac{\log n}{2}}}_{\text{possible blocks}} \times \underbrace{s}_{\#\text{queries}} \times \underbrace{\log s}_{\text{value from }[1,s]} = O\left(\sqrt{n}\log n\log\log n\right) = o(n)$$

bits.

Example 8.

A query $\mathsf{rank}_1(B, i)$ is then decomposed into 3 sub-queries, as seen in the following picture:



Thus, computing the block number as $q = \lfloor \frac{i-1}{s} \rfloor$, and the super-block number as $q' = \lfloor \frac{i-1}{s'} \rfloor$, we can answer

$$\operatorname{rank}_{1}(B,i) = M'[q'] + M[q] + P[\underbrace{B[qs+1,(q+1)s]}_{i's \text{ block}}] \underbrace{[i-qs]}_{index \text{ in block}}$$

in constant time.

Example 9. Continuing the example above, we answer $\operatorname{rank}_1(B, 17)$ as follows: the block number is $q = \lfloor \frac{17-1}{3} \rfloor = 5$, and the super-block number is $q' = \lfloor \frac{17-1}{9} \rfloor = 1$. Further, i's block is $B[5 \times 3 + 1, 6 \times 3] = B[16, 18] = 001$, and the index in that block is $17 - 5 \times 3 = 2$. Hence, $\operatorname{rank}_1(B, 17) = M'[1] + M[5] + P[001][2] = 6 + 3 + 0 = 9$.

This finishes the description of the data structure for O(1) rank-queries on bit-vectors. We summarize this section in the following theorem.

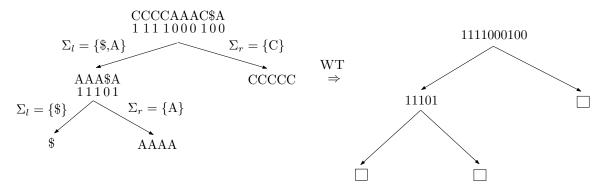
Theorem 18. An n-bit vector B can be augmented with data structures of size o(n) bits such that $\operatorname{rank}_b(B, i)$ can be answered in constant time $(b \in \{0, 1\})$.

7.5 Wavelet Trees

Armed with constant-time rank_1 -queries, we now develop a more space-efficient implementation of the general rank_a -function, for any $a \in \Sigma$. The idea is to use a *wavelet tree* on the BWtransformed text L. The wavelet tree of a sequence L[1, n] over an alphabet $\Sigma[1, \sigma]$ is a balanced binary search tree of height $O(\log \sigma)$. It is obtained as follows. We create a root node v, where we divide Σ into two halves $\Sigma_l = \Sigma[1, \lceil \frac{\sigma}{2} \rceil]$ and $\Sigma_r = \Sigma[\lceil \frac{\sigma}{2} \rceil + 1, \sigma]$ of roughly equal size. Hence, Σ_l holds the lexicographically first half of characters of Σ , and Σ_r contains the other characters. At v we store a bit-vector B_v of length n (together with data structures for O(1) rank₁-queries), where a '0' of position i indicates that character L[i] belongs to Σ_l , and a '1' indicates the it belongs to Σ_r . This defines two (virtual) sequences L_l and L_r , where L_l is obtained from L by concatenating all characters L[i] where $B_v[i] = 0$, in the order as they appear in L. Sequence L_r is obtained in a similar manner for positions i with $B_v[i] = 1$. The left child l_v is recursively defined to be the root of the wavelet tree for L_l , and the right child r_v to be the root of the wavelet tree for L_R . This process continues until a sequence consists of only one symbol, in which case we create a leaf.

Example 10.

$$L = CCCCAAAC$$
 $\Sigma = \{\$, A, C\}$



Note that the sequences themselves are *not* stored explicitly; node v only stores a bit-vector B_v and structures for O(1) rank₁-queries.

Theorem 19. The wavelet tree for a sequence of length n over an alphabet of size σ can be stored in $n \log \sigma \times (1 + o(1))$ bits.

Proof: We concatenate all bit-vectors at the same depth d into a single bit-vector B_d of length n, and prepare it for O(1)-rank-queries. Hence, at any level, the space needed is n + o(n) bits. Because the depth of the tree is $\lceil \log \sigma \rceil$ the claim on the space follows. In order to "know" the sub-interval of a particular node v in the concatenated bit-vector B_d at level d, we can store two indices α_v and β_v such that $B_d[\alpha_v, \beta_v]$ is the bit-vector B_v associated to node v. This accounts for additional $O(\sigma \log n)$ bits. Then a rank-query is answered as follows $(b \in \{0, 1\})$:

$$\operatorname{rank}_b(B_v, i) = \operatorname{rank}_b(B_d, \alpha_v + i - 1) - \operatorname{rank}_b(B_d, \alpha_v - 1) ,$$

where it is assumed that $i \leq \beta_v - \alpha_v + 1$, for otherwise the result is not defined.

NB: we noted in the lecture that (1) we should rather concatenate all bit-vectors into one large bit-vector of size $n \lg \sigma$ bits and build the rank-data structure onto this, and (2) that the above-mentioned α_v 's/ β_v 's are not really necessary, since these values can be recovered from appropriate rank₁-queries when descending in the tree.

How does the wavelet tree help for implementing general rank_a -queries for $a \in \Sigma$? Suppose we want to compute $\operatorname{rank}_a(L, i)$, i.e., the number of occurrences of $a \in \Sigma$ in L[1, i]. We start at the root r of the wavelet tree, and check if a belongs to the first or to the second half of the alphabet. In the first case, we know that the a's are "stored" in the *left* child of the root, namely L_l . Hence, the number of a's in L[1, i] corresponds to the number of a's in $L_l[1, \operatorname{rank}_0(B_r, i)]$. If, on the other hand, a belongs to the second half of the alphabet, we know that the a's are "stored" in the subsequence L_r that corresponds to the *right* child of r, and hence compute the number of occurrences of a in $L_r[1, \operatorname{rank}_1(B_r, i)]$ as the number of a's in L[1, i]. This leads to the following recursive procedure for computing $\operatorname{rank}_a(L, i)$, to be invoked with WT-rank $(a, i, 1, \sigma, r)$, where r is the root of the wavelet tree. (Recall that we assume that the characters in Σ can be accessed as $\Sigma[1], \ldots, \Sigma[\sigma]$.)

Algorithm 7: function WT-rank $(a, i, \sigma_l, \sigma_r, v)$

1 if $\sigma_l = \sigma_r$ then 2 | return *i*; 3 end 4 $\sigma_m = \lfloor \frac{\sigma_l + \sigma_r}{2} \rfloor$; 5 if $a \leq \Sigma[\sigma_m]$ then 6 | return WT-rank $(a, \operatorname{rank}_0(B_v, i), \sigma_l, \sigma_m, l_v)$; 7 else 8 | return WT-rank $(a, \operatorname{rank}_1(B_v, i), \sigma_m + 1, \sigma_r, r_v)$; 9 end

Due to the depth of the wavelet tree, the time for WT-rank (\cdot) is $O(\log \sigma)$. This leads to the following theorem.

Theorem 20. With backward-search and a wavelet-tree on the Burrows-Wheeler-transform L, we can answer counting queries in $O(m \log \sigma)$ time. The space (in bits) is

$$\underbrace{n \log \sigma}_{\text{wavelet tree on } L} + \underbrace{o(n \log \sigma)}_{\text{rank_1 data structure}} + \underbrace{O(\sigma \log n)}_{|C|} .$$

Note that we can upper bound the $O(\sigma \log n)$ -term for C by O(n) bits, since if $\sigma \log n \ge n$, instead of C we can always use a bit-vector B_C of length n that marks the bucket endings with a '1', such that $C[i] = \operatorname{rank}_1(B_c, i)$.

7.6 Sampling the Suffix Array

If we also want to solve the reporting problem (outputting all starting positions of P in T, see p. 4), we do need the actual suffix array values. A simple way to solve this is to sample regular text positions in A, and use the LF-function to recover unsampled values. More precisely, we choose a sampling parameter s, and in an array A' we write the values $1, s, 2s, 3s, \ldots$ in the order as they appear in the full suffix array A. Array A' takes $O(n/s \log n)$ bits. In a bit-vector S of length n, we mark the sampled suffix array values with a '1', and augment S with constant-time rank₁information. Now let i be a position for which we want to find the value of A[i]. We first check if S[i] = 1, and if so, return the value $A'[\operatorname{rank}_1(S, i)]$. If not (S[i] = 0), we go to position $\operatorname{LF}(i)$ in time t_{LF} , making use of the fact that if A[i] = j, then $A[\operatorname{LF}(i)] = j - 1$. This processes continues until we hit a sampled position d, which takes at most s steps. We then add the number of times we followed LF to the sampled value of A'[d]; the result is A[i]. The overall time for this process is $O(s \cdot trank)$ for a single suffix array value. Choosing $s = \log_{\sigma} n$ and wavelet trees for implementing the rank-function, we get an index of $O(n \log \sigma)$ space, $O(m \log \sigma)$ counting time, and $O(k \log n)$ reporting time for k occurrences to be reported.

It remains to show how to store the LF-function space-efficiently (storing it plainly would use $O(n \log n)$ bits, which is too much). The following lemma shows that a special case of rank can be also used for this purpose – hence the wavelet tree on L suffices.

Lemma 21. We have

 $LF(i) = C(L[i]) + rank_{L[i]}(L, i) .$

Proof: Follows immediately from observation 3.

We saw in the lecture that we can also use the wavelet tree on the BWT L to *access* any character L[i] in $O(\log \sigma)$ time. Hence, the text can be deleted once the wavelet tree is constructed.

7.7 The Final FM-Index

A full-fledged FM-index consists of the following information:

- The wavelet tree on the BWT L, occupying $n \log \sigma + o(n \log \sigma)$ bits;
- the array $C[1, \sigma]$, occupying $\sigma \log n$ bits;
- the sampled suffix array A', occupying $\frac{n}{s} \log n$ bits for a sampling parameter s;
- and the bit-vector S marking the sampled suffix-array values, occupying n bits.

7.7.1 Further Applications of Wavelet Trees

We looked at range quantile queries (find the *i*'th smallest element in a given range $B[\ell, r]$), range next value queries (in a given range $B[\ell, r]$, find the smallest value $\geq i$, and 4-sided 2-dimensional range searching (given *n* static points on a grid $[1, n] \times [1, n]$, list all points in $[x_{\ell}, x_r] \times [y_b, y_t]$). All of these queries have applications in text indexing, as we saw in the lectures/exercises.

8 Inverted Indexes

An inverted index is a *word*-based data structure for answering queries of the form "which documents contain pattern P?" (and more complicated ones, such as queries with multiple patterns), as we know them from the search engines that we use everyday on the internet.

More formally, let $S = \{T_1, \ldots, T_k\}$ the set of documents to be indexed, each consisting of words over an alphabet Σ . Let *n* denote the total size of the documents $(n = \sum_{i=1}^{k} |T_i|)$, and *w* the total number of words. (Texts can be tokenized into words by taking, for example, all alphanumeric characters between two consecutive non-alphanumeric characters.) A simple *inverted* index over S consists of the following two components:

- **Vocabulary** V: The set *different* words occurring in S. An empirical observation ("Heap's Law") is that $|V| = O(w^b)$, usually 4/10 < b < 6/10. We assume a total order on V (e.g., lexicographic).
- **Postings Lists** $L_1, \ldots, L_{|V|}$: For the *i*'th word S_i in the vocabulary V, L_i consists of all document numbers where S_i occurs as a word, listed in some total order on S (e.g., ranked by a static measure of document importance).

8.1 Queries

The above data structure—vocabulary plus postings lists—are already enough to answer basic one-pattern queries. For queries with more than one pattern $(P_1P_2...P_q)$, we first look at the possible semantics of those queries (for simplicity only for two patterns P_1 and P_2):

- **conjunctive:** List all documents containing P_1 and P_2 . Here, the postings lists for P_1 and P_2 have to be *intersected*.
- **disjunctive:** List all documents containing P_1 or P_2 . Here, the postings lists for P_1 and P_2 have to be *united*.
- **phrase query:** List all documents containing the sequence P_1P_2 exactly in this order—those queries are often specified by quotes. We will see later (in the chapter on suffix arrays) how to handle those queries.

8.2 Representing the Vocabulary

Tries from Sect. 2 are an obvious possibility for representing V. Each leaf in the trie would then store a pointer to the corresponding inverted list.

Another possibility are hash tables. Assume we have a hash function h from Σ^* to [0, m), for $m = C \cdot |V|$ denoting the size of the hash table with constant C > 1 (e.g., C = 2). Then we allocate a table M of size m, and at $M[h(S_i)]$ we store the inverted list L_i . The location $h(S_i)$ also stores the string S_i , in order to decide if the query word P really equals S_i . Collisions in M are handled in one of the usual ways, e.g., chaining or linear probing.

The question that remains to be answered is: "What is a good hash-function for (potentially unbounded-length) strings?". In actual programming languages, one often finds functions like $h(t_1t_2...t_\ell) = (t_1 + K \cdot h(t_2...t_\ell)) \mod m$ for some constant K. Those functions are easy to fool because they have some predetermined worst-case behavior. Better are so-called *randomized* hash functions like

$$h(t_1 t_2 \dots t_\ell) = \left(\left(\sum_{i=1}^\ell a_i \cdot t_i \right) \mod p \right) \mod m$$

for a prime $p \ge m$ and random $a_i \in [1, p)$ ("multiplicative hashing"). Those functions have good worst-case guarantees, like Prob [h(x) = h(y)] = O(1/m) for $x \ne y$. Note that the necessary random numbers could be generated "on the fly" from a single random seed while computing the sum. However, at least for strings no longer than a certain threshold those random values should be precomputed and stored in RAM—then only for the longer ones the random numbers have to be recomputed.

8.3 List Intersection

As already said in Sect. 8.1, we need algorithms for intersecting two lists L_1 and L_2 (list union algorithms are similar). Assume w.l.o.g. that $|L_1| \leq |L_2|$. To compute $L_1 \cap L_2$, we can do the following:

- 1. Search every element from L_1 by a binary search in L_2 . Time is $O(|L_1| \log |L_2|)$.
- 2. Walk simultaneously through both lists with one pointer each, increasing the pointer pointing to the smaller of the two values, and outputting numbers that occur in both lists. (This is similar to the *merging*-procedure in Merge-Sort.) Time is $O(|L_1| + |L_2|)$.

- 3. Double Binary Search: Take the median $L_1[\mu]$ of L_1 ($\mu = \lfloor |L_1|/2 \rfloor$), and do a binary search in L_2 to locate the position of μ in L_2 , say at position λ . (If $L_1[\mu] = L_2[\lambda]$, then $L_1[\mu]$ is output at this point and the element is removed from both lists.) Then do two recursive calls of the same procedure, one for computing $L_1[1,\mu] \cap L_2[1,\lambda]$, and another one for computing $L_1[\mu + 1, |L_1|] \cap L_2[\lambda + 1, |L_2|]$. We analyzed in the lecture that this algorithm results in worst-case time $O(|L_1|\log(|L_2|/|L_1|))$. Note in particular that this is never worse than possibilities (1) and (2) above—for if $|L_2| = K \cdot |L_1|$ with constant K, we have $O(|L_1|\log(|L_2|/|L_1|)) = O(|L_1|\log K) = O(|L_1|)$.
- 4. Exponential Search: This method is particularly useful if the lists are too long to be loaded entirely from disk into main memory (which is needed for method (3) above). Suppose we have already processed elements $L_1[1, k]$, and suppose the place for $L_1[k]$ in L_2 is x. Then to locate $L_1[k + 1]$ in L_2 , we compare it successively to $L_2[x]$, $L_2[x + 1]$, $L_2[x + 2]$, $L_2[x + 4]$, ..., until the element $L_2[x + 2^i]$ is larger than $L_1[k + 1]$ (if it is "=", we are done). We then binary search $L_1[k + 1]$ in $L_2[x + 2^{i-1}, x + 2^i]$. The whole procedure takes $O(\log d_k)$ if the distance between $L_1[k]$ and $L_1[k + 1]$ in L_2 is d_k . This results in overall $O(\sum_{i=1}^{|L_1|} \log d_i)$ running time, which is maximized for $d_i = |L_2|/|L_1|$ for all i, and in this case the time is again $O(|L_1|\log(|L_2|/|L_1|))$.

8.4 Postings List Compression

Look at a particular list $L_i = [d_1, d_2, \ldots, d_{|L_i|}]$. Since the document ids listed in L_i are sorted, it can be beneficial to encode the *differences* between consecutive entries, in particular for dense lists. Formally, define $\delta_i = d_i - d_{i-1}$ with $d_0 = 0$. Since for dense lists we have that most δ_i 's must be small, we now need to find codes that encode small numbers in few bits. Ideally, we would want to represent an integer $x \ge 1$ in $\lfloor \log_2 x \rfloor + 1$ bits (binary representation without leading 0's - denote this code by $(x)_2$). But this is problematic, since in a stream of such words we could not tell where the encodings of the δ_i 's start and end.

8.4.1 Unary Code

To get the unary code for x, we write (x - 1) 1's, followed by a single 0. More formally, we let $(x)_1 = 1^{x-1} \circ 0$ denote the unary representation of x, where " \circ " denotes the concatenation of bit-strings. The length of this code is $|(x)_1| = x$ bits.

8.4.2 Elias Codes

We first introduce the γ -code. We encode x as

$$\begin{aligned} (x)_{\gamma} &= (|(x)_2|)_1 \circ (x)_2 \\ &= (|\log_2 x| + 1)_1 \circ (x)_2 \end{aligned}$$

where we omit the leading '1' in the $(x)_2$ (since it is redundant, once we know the length of $(x)_2$. The length of this code is $|(x)_{\gamma}| \approx 2 \log_2 x$ bits, since both the unary and the binary part take about $\log_2 x$ bits each.

Now the δ -code is similar, but the unary part is replaced by γ -coded numbers:

$$\begin{aligned} (x)_{\delta} &= (|(x)_2|)_{\gamma} \circ (x)_2 \\ &= (\lfloor \log_2 x \rfloor + 1)_{\gamma} \circ (x)_2 \end{aligned}$$

where again we omit the leading '1' in the $(x)_2$. The length of this code is $|(x)_{\delta}| \approx \log_2 x + \log_2 \log_2 x$ bits.

8.4.3 Ternary Code

We write x - 1 in ternary and then substitute the trit 0 by the two bits 00, the trit 1 by the two trits 01, and the trit 2 by the bits 10. Finally, a pattern 11 is appended, and the resulting representation of x is denoted by $(x)_3$. The length of this code is $|(x)_3| = 2\lfloor \log_3(x-1) \rfloor + 2$ bits.

8.4.4 Fibonacci Code

Every integer x can be represented by the sum of different Fibonacci numbers, such that no two adjacent Fibonacci numbers appear in the sum. We can encode the Fibonacci numbers that contribute to this sum by 1-bits (higher Fibonacci-numbers should be written at the right end, in contrast to the usual 'most-significant-bit-left' rule). Since the pattern '11' does not appear in the resulting bit-sequence, we finally append a '1' to the bit-sequence to obtain the Fibonacci code $(x)_{\phi}$ for x.

8.4.5 Golomb Codes

The following paragraph is quoted more or less verbatim from:

• R. Baeza-Yates and B. Ribeiro-Neto. *Modern Information Retrieval*. Addison-Wesley, second edition, 2011.

For some parameter b, let q and r be the quotient and remainder, respectively, of dividing x - 1 by b: $q = \lfloor (x - 1)/b \rfloor$ and r = (x - 1) - qb. Then x is coded by concatenating the unary representation of q + 1 and the binary representation of r, using either $\lfloor \log_2 b \rfloor$ or $\lceil \log_2 b \rceil$ bits for the latter, in the following way: If $r < 2^{\lfloor \log_2 b \rfloor - 1}$, then r uses $\lfloor \log_2 b \rfloor$ bits, and the representation always starts with a 0-bit. Otherwise, it uses $\lceil \log_2 b \rceil$ bits, where the first bit is '1', and the remaining bits encode the value $r - 2^{\lfloor \log_2 b \rfloor - 1}$ in $\lfloor \log_2 b \rfloor$ binary digits.

For example, for b = 3 there are three possible remainders, and those are coded as 0, 10, and 11, for r = 0, r = 1, and r = 2, respectively. For b = 5 there are five possible remainders r, 0 through 4, and these are assigned the codes 00, 01, 100, 101, and 110.

The Golomb code of x with parameter b is denoted by $(x)_{Gol(b)}$. Plots showing the sizes of the different codes can be seen in Fig. 2.

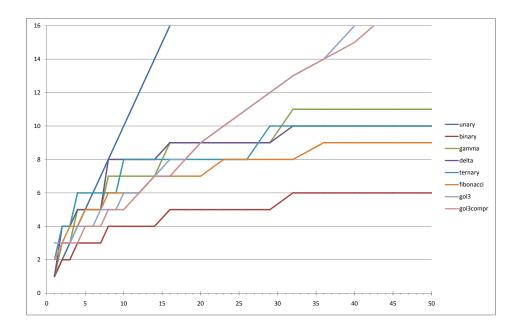
9 Document Retrieval

9.1 The Task

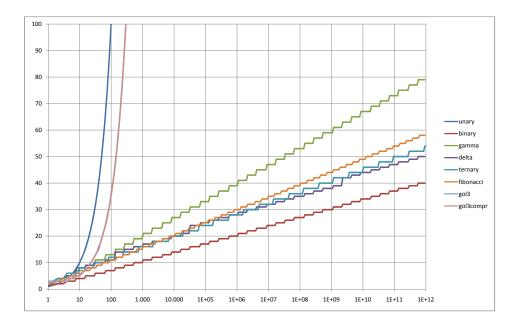
You are given a collection $S = \{S_1, \ldots, S_m\}$ of sequences $S_i \in \Sigma^*$ (web pages, protein or DNAsequences, or the like). Your task is to build an index on S such that the following type of on-line queries can be answered *efficiently*:

given: a pattern $P \in \Sigma^*$.

return: all $j \in [1, m]$ such that S_j contains P.



(a) Small numbers.



(b) Asymptotic Behavior.

Figure 2: Sizes of different codes for integers $x \ge 1$. ©Jens Quedenfeld 2014

9.2 The Straight-Forward Solution

Define a string

$$T = S_1 \# S_2 \# \dots \# S_m \#$$

of length $n := \sum_{1 \le i \le m} (|S_i| + 1) = m + \sum_{1 \le i \le m} |S_i|$. Build the suffix array A on T. In an array D[1, n] remember from which string in \mathcal{S} the corresponding suffix comes from:

$$D[i] = j$$
 iff $\sum_{k=1}^{j-1} (|S_k| + 1) < A[i] \le \sum_{k=1}^{j} (|S_k| + 1)$.

When a query pattern P arrives, first locate the interval $[\ell, r]$ of P in A. Then output all numbers in $D[\ell, r]$, removing the duplicates (how?).

9.3 The Problem

Even if we can efficiently remove the duplicates, the above query algorithm is *not* output sensitive. To see why, consider the situation where P occurs many (say x) times in S_1 , but never in S_j for j > 1. Then the query takes O(|P| + x) time, just to output *one* sequence identifier (namely nr. 1). Note that x can be as large as $\Theta(n)$, e.g., if $|S_1| \ge \frac{n}{2}$.

9.4 An Optimal Solution

The following algorithm solves the queries in optimal O(|P| + d) time, where d denotes the number of sequences in S where P occurs.

We set up a new array E[1, n] such that E[i] points to the nearest previous occurrence of D[i] in D:

$$E[i] = \begin{cases} j & \text{if there is a } j < i \text{ with } D[j] = D[i], \text{ and } D[k] \neq D[i] \text{ for all } j < k < i , \\ -1 & \text{if no such } j \text{ exists.} \end{cases}$$

It is easy to compute E with a single left-to-right scan of D. We further process E for constanttime RMQs.

When a query pattern P arrives, we first locate P's interval $[\ell, r]$ in A in O(|P|) time (as before). We then call $report(\ell, r)$, which is a procedure defined as follows.

Algorithm 8: Document Reporting

 $\begin{array}{lll} \mathbf{1} \ \mathbf{procedure\ report\ }(i,j);\\ \mathbf{2} & m \leftarrow \operatorname{RMQ}_E(i,j);\\ \mathbf{3} & \operatorname{if\ } E[m] \leq \ell \ \mathbf{then} \\ \mathbf{4} & & \operatorname{output\ } D[m];\\ \mathbf{5} & & \operatorname{if\ } m-1 \geq i \ \mathbf{then\ report}(i,m-1);\\ \mathbf{6} & & \operatorname{if\ } m+1 \leq j \ \mathbf{then\ report}(m+1,j);\\ \mathbf{7} \ \mathbf{end} \end{array}$

The claimed O(d) running time of the call to $\operatorname{report}(\ell, r)$ relies on the following observation. Consider the range $[\ell, r]$. Note that P is a prefix of $T^{A[i]}$ for all $\ell \leq i \leq r$. The idea is that the algorithm visits and outputs only those suffixes $T^{A[i]}$ with $i \in [\ell, r]$ such that the corresponding suffix σ_i of $S_{D[i]}$ ($\sigma_i = T^{A[i]...e}$, where $e = \sum_{1 \leq j \leq D[i]} (|S_j| + 1)$ is the end position of $S_{D[j]}$ in T) is the *lexicographically smallest* among those suffixes of $S_{D[i]}$ that are prefixed by P. Because the suffix array orders the suffixes lexicographically, we must have $E[i] \leq \ell$ for such suffixes σ_i . Further, there is at most one such position i in $[\ell, r]$ for each string S_j . Because the recursion searches the whole range $[\ell, r]$ for such positions i, no string $S_j \in S$ is missed by the procedure.

Finally, when the recursion stops (i.e., $E[m] > \ell$), because E[m] is the minimum in E[i, j], we must have that the identifiers of the strings $S_{D[k]}$ for all $k \in [i, j]$ have already been output in a previous call to report(i', j') for some $\ell \leq i' \leq j' < i$. Hence, we can safely stop the recursion at this point.

10 The Ψ -Array

We define the ψ -function on the suffix array as $\psi(i) = A^{-1}[A[i]+1]$. That is, $\psi(i)$ tells us where in A the suffix one shorter than the suffix A[i] can be found ("chop off the first character"). The ψ -function could be stored as an array $\Psi[1, n]$, such that $\psi(i) = \Psi[i]$, but this would use $n \lg n$ extra bits. We saw in the lecture that for constant alphabets ψ can be stored in O(n)bits, such that a lookup to ψ takes $t_{\psi} = O(1)$ time. For arbitrary alphabets of size σ , this can be generalized to a data structure of $O(\frac{1}{\epsilon}n \lg \sigma)$ bits with $t_{\psi} = O(\lg^{\epsilon} n)$ lookup time, for an arbitrarily small $0 < \epsilon < 1$.

10.1 Approximate Searches

• Huynh, T. N., Hon, W. K., Lam, T. W., Sung, W. K.: Approximate string matching using compressed suffix arrays. Theoretical Computer Science, **352**(1), 240-249, 2006.

There are many variants of approximate string matching, both indexed and sequential (i.e., non-indexed). The easiest type of errors are *mismatches*: counting the number of non-equal characters between two strings. This number is usually called the *Hamming distance*.

Smaller distances are usually achieved by the *edit distance*: counting the minimum number of edit operations (insertions, deletions, substitutions) to transform one string into the other. For a given text T of length n and $1 \le i \le n$, we define ed(P, i) as the minimum number of such edit operations on P such that the modified P matches (exactly) at position i in T.

Our algorithmic idea is now to modify the pattern at each possible position and search each of the modified patterns in T, using the suffix array A of T. We focus on the case with one error, but the idea can be generalized to more errors. Since there are exactly $m + m(\sigma - 1) + (m + 1)\sigma$ possible modifications (deletions, substitutions, insertions), this would take $O(m^2\sigma \log n)$ time if we were to use the plain $O(m \log n)$ suffix array search algorithm for each modified pattern.

To speed up the search, we need a small lemma, which allows us to "paste" two suffix arrays intervals together, faster than starting the search from scratch:

Lemma 22. Let $[s_1, e_1]$ be the suffix array interval corresponding to pattern P_1 , and $[s_2, e_2]$ the suffix array interval corresponding to pattern P_2 . Then the suffix array interval for the concatenation P_1P_2 can be found in $O(\log n)$ time.

Proof. We need to find the sub-range [s, e] of $[s_1, e_1]$ such that the suffixes $T^{A[i]}$, $s \leq i \leq e$, are exactly the suffixes that are prefixed by P_1P_2 . Let $s \leq i \leq e$. If $T^{A[i]}$ continues with P_2 after the initial $m_1 := |P_1|$ characters, then

$$s_2 \leq A^{-1}[A[i] + m_1] \leq e_2$$
,

and vice versa. Hence s is the smallest value in $[s_1, e_1]$ such that the above inequality holds, and can be found by a *binary search* in $O(\log n)$ time. The arguments for e are symmetric. \Box

Algorithm 9: function SAsearchApproximate($P_{1...m}$)

1 foreach $a \in \Sigma$ do compute $[S_a, E_a]$, the suffix array interval of a; // linear scan of A**2** for $1 \le i \le m$ do compute $[s_i, e_i]$, the suffix array interval of $P_{1...i}$; // using Alg. 5 **3** $s' \leftarrow 1; e' \leftarrow n;$ // interval of $P_{i+1...m}$ in the following loop 4 for i = m, ..., 1 do // deletion at i > 0: from [s', e'] and $[s_{i-1}, e_{i-1}]$, find interval of $P_{1...i-1}P_{i+1...m}$; // using Lemma 22 $\mathbf{5}$ foreach $c \in \Sigma$ do 6 from [s', e'] and $[S_c, E_c]$, find interval [s'', e''] of $cP_{i+1...m}$; // using Lemma 22 7 // substitution at i > 0: from [s'', e''] and $[s_{i-1}, e_{i-1}]$, find interval of $P_{1\dots i-1}cP_{i+1\dots m}$; // using Lemma 22 8 // insertion at $i \ge 0$: from [s'', e''] and $[s_i, e_i]$, find interval of $P_{1...i}cP_{i+1...m}$; // using Lemma 22 9 end 10 $[s', e'] \leftarrow \text{interval of } P_i P_{i+1\dots m};$ // using Lemma 22 with [s', e'] and $[S_{P_i}, E_{P_i}]$ 11 12 end

Using this lemma, the algorithm now works as shown in Alg. 9.

The running time is now $O(m\sigma \log n)$; for constant alphabets, this is $O(m \log n)$, which is not too bad. As shown, the algorithm computes all positions i with ed(P, i) = 1 (lines 4, 7, and 8). For the Hamming distance, one would just have to consider the case in line 7, and drop all other cases.

11 Simulation of Suffix Trees

So far, we have seen compressed text indices that have only one functionality: locating all occurrences of a search pattern P in a text T. In some cases, however, more functionality is required. From other courses you might know that many sequence-related problems are solved efficiently with *suffix trees* (e.g., computing tandem repeats, MUMs, ...). However, the space requirement of a suffix tree is huge: it is at least 20–40 times higher then the space of the text itself, using very proprietary implementations that support only a very small number of all conceivable suffix tree operations. In this chapter, we present a generic approach that allows for the simulation of *all* suffix tree operations, by using only compressed data structures. More specifically, we will build on the compressed suffix array from Chapter 7, and show how all suffix tree operations can be simulated by computations on *suffix array intervals*. Space-efficient data structures that facilitate these computations will be handled in subsequent chapters.

11.1 Basic Concepts

The reader is encouraged to recall the definitions from Sect. 3.2, in particular Def. 6. From now on, we regard the suffix tree as an abstract data type that supports the following operations.

Definition 17. A suffix tree S supports the following operations.

• ROOT(): returns the root of the suffix tree.

- ISLEAF(v): true iff v is a leaf.
- LEAFLABEL(v): returns l(v) if v is a leaf, and NULL otherwise.
- ISANCESTOR(v, w): true iff v is an ancestor of w.
- SDEPTH(v): returns d(v), the string-depth of v.
- COUNT(v): the number of leaves in S_v .
- PARENT(v): the parent node of v.
- FIRSTCHILD(v): the alphabetically first child of v.
- NEXTSIBLING(v): the alphabetically next sibling of v.
- LCA(v): the lowest common ancestor of v and w.
- CHILD(v, a): node w such that the edge-label of (v, w) starts with $a \in \Sigma$.
- EDGELABEL(v, i) the *i*'th letter on the edge (PARENT(v), v).

We recall from from previous chapters that A denotes the suffix array, H the LCP-array, and RMQ a range minimum query. Because we will later be using *compressed* data structures (which not necessarily have constant access times), we use variables $t_{\rm SA}$, $t_{\rm LCP}$ and $t_{\rm RMQ}$ for the access time to the corresponding array/function. E. g., with uncompressed (plain) arrays, we have $t_{\rm SA} = t_{\rm LCP} = t_{\rm RMQ} = O(1)$, while with the sampled suffix array from Sect. 7.6 we have $t_{\rm SA} = O(\log n)$.

We represent a suffix tree node v by the *interval* $[v_{\ell}, v_r]$ such that $A[v_{\ell}], \ldots, A[v_r]$ are exactly the labels of the leaves below v. For such a representation we have the following basic lemma (from now on we assume H[1] = H[n+1] = -1 for an easy handling of border cases):

Lemma 23. Let $[v_{\ell}, v_r]$ be the interval of an internal node v. Then

- (1) For all $k \in [v_{\ell} + 1, v_r] : H[k] \ge d(v)$.
- (2) $H[v_{\ell}] < d(v)$ and $H[v_r + 1] < d(v)$.
- (3) There is a $k \in [v_{\ell} + 1, v_r]$ with H[k] = d(v).

Proof: Condition (1) follows because all suffixes $T^{A[k]}$, $k \in [v_{\ell}, v_r]$, have \overline{v} as their prefix, and hence $H[k] = \text{LCP}(T^{A[k]}, T^{A[k-1]}) \geq |\overline{v}| = d(v)$ for all $k \in [v_{\ell} + 1, v_r]$. Property (2) follows because otherwise suffix $T^{A[v_{\ell}]}$ or $T^{A[v_r+1]}$ would start with \overline{v} , and hence leaves labeled $A[v_{\ell}]$ or $A[v_r + 1]$ would also be below v. For proving property (3), for the sake of contradiction assume H[k] > d(v) for all $k \in [v_{\ell} + 1, v_r]$. Then all suffixes $T^{A[k]}$, $k \in [v_{\ell}, v_r]$, would start with $\overline{v}a$ for some $a \in \Sigma$. Hence, v would only have one outgoing edge (whose label starts with a), contradicting the fact that the suffix tree is compact (has no unary nodes).

As a side remark, this is actually an "if and only if" statement, as every interval satisfying the three conditions from Lemma 23 corresponds to an internal node.

Definition 18. Let $[v_{\ell}, v_r]$ be the interval of an internal node v. Any position $k \in [v_{\ell} + 1, v_r]$ satisfying point (3) in Lemma 23 is called a d(v)-index of v.

Our aim is to simulate all suffix tree operations by computations on suffix intervals: given the interval $[v_{\ell}, v_r]$ corresponding to node v, compute the interval of w = f(v) from the values v_{ℓ} and v_r alone, where f can be any function from Def. 17; e.g., f = PARENT. We will see that most suffix tree operations follow a generic approach: first locate a d(w)-index p of w, and then search for the (yet unknown) delimiting points w_{ℓ} and w_r of w's suffix interval. For this latter task (computation of w_{ℓ} and w_r from p), we also need the previous- and next-smaller-value functions on the LCP-array:

Definition 19. Given the LCP-array H and an index $1 \le i \le n$, the previous smaller value function $PSV_H(i) = \max\{k < i : H[k] < H[i]\}$. The next smaller value function $NSV_H(i)$ is defined similarly for succeeding positions: $NSV_H(i) = \min\{k > i : H[k] < H[i]\}$.

We use t_{PNSV} to denote the time to compute a value $NSV_H(i)$ or $PSV_H(i)$. In what follows, we often use simply PSV and NSV instead of PSV_H and NSV_H , implicitly assuming that array H is the underlying array. The following lemma shows how these two functions can be used to compute the delimiting points w_ℓ and w_r of w's suffix interval:

Lemma 24. Let p be a d(w)-index of an internal node w. Then $w_{\ell} = PSV(p)$, and $w_r = NSV(p) - 1$.

Proof: Let l = PSV(p), and r = NSV(p). We must show that all three conditions in Lemma 17 are satisfied by [l, r - 1]. Because H[l] < H[p] by the definition of PSV, and likewise H[r] < H[p], point (1) is clear. Further, because l and r are the *closest* positions where H attains a smaller value, condition (2) is also satisfied. Point (3) follows from the assumption that p is a d(w)-index. We thus conclude that $w_{\ell} = l$ and $w_r = r - 1$.

11.2 Suffix Tree Operations

We now step through the operations from Def. 17 and show how they can be simulated by computations on the suffix array intervals. Let $[v_{\ell}, v_r]$ denote the interval of an arbitrary node v. The most easy operations are:

- ROOT(): returns the interval [1, n].
- ISLEAF(v): true iff $v_{\ell} = v_r$.
- COUNT(v): returns $v_r v_\ell + 1$.
- ISANCESTOR(v, w): true iff $v_{\ell} \leq w_r \leq v_r$.

Time is O(1) for all four operations.

- LEAFLABEL(v): If $v_{\ell} \neq v_r$, return NULL. Otherwise, return $A[v_{\ell}]$ in $O(t_{sA})$ time.
- SDEPTH(v): If $v_{\ell} = v_r$, return $n A[v_{\ell}] + 1$ in time $O(t_{\text{SA}})$, as this is the length of the $A[v_{\ell}]$ 'th suffix. Otherwise from Lemma 23 we know that d(v) is the minimum LCP-value in $H[v_{\ell} + 1, v_r]$. We hence return $H[\text{RMQ}_H(v_{\ell} + 1, v_r)]$ in time $O(t_{\text{RMQ}} + t_{\text{LCP}})$.
- PARENT(v): Because S is a compact tree, either $H[v_{\ell}]$ or $H[v_r + 1]$ equals the stringdepth of the parent-node, whichever is greater. Hence, we first set $p = \operatorname{argmax}\{H[k] : k \in \{v_{\ell}, v_r + 1\}\}$, and then, by Lemma 24, return [PSV(p), NSV(p) - 1]. Time is $O(t_{LCP} + t_{PNSV})$.

- FIRSTCHILD(v): If v is a leaf, return NULL. Otherwise, locate the first d(v)-value in $H[v_{\ell}, v_r]$ by $p = \operatorname{RMQ}_H(v_{\ell} + 1, v_r)$. Here, we assume that RMQ returns the position of the *leftmost* minimum, if it is not unique. The final result is $[v_{\ell}, p 1]$, and the total time is $O(t_{\text{RMQ}})$.
- NEXTSIBLING(v): First, compute v's parent as w = PARENT(v). Now, if $v_r = w_r$, return NULL, since v does not have a next sibling in this case. If $w_r = v_r + 1$, then v's next sibling is a leaf, so we return $[w_r, w_r]$. Otherwise, try to locate the first d(w)-value after $v_r + 1$ by $p = \text{RMQ}_H(v_r + 2, w_r)$. If H[p] = d(w), we return $[v_r + 1, p - 1]$ as the final result. Otherwise (H[p] > d(w)), the final result is $[v_r + 1, w_r]$. Time is $O(t_{\text{LCP}} + t_{\text{PNSV}} + t_{\text{RMQ}})$.
- LCA(v, w): First check if one of v or w is an ancestor of the other, and return that node in this case. Otherwise, assume $v_r < w_\ell$ (otherwise swap v and w). Let u denote the (yet unknown) LCA of v and w, so that our task is to compute u_ℓ and u_r . First note that all suffixes $T^{A[k]}$, $k \in [v_\ell, v_r] \cup [w_\ell, w_r]$, must be prefixed by \overline{u} , and that u is the deepest node with this property. Further, because none of v and w is an ancestor of the other, v and wmust be contained in subtrees rooted at two different children \hat{u} and \hat{u} of u, say v is in \hat{u} 's subtree and w in the one of \hat{u} . Because $v_r \leq w_\ell$, we have $\hat{u}_r \leq \hat{u}_\ell$, and hence there must be a d(u)-index in H between \hat{u}_r and \hat{u}_ℓ , which can be found by $p = \text{RMQ}_H(v_r + 1, w_\ell)$. The endpoints of u's interval are again located by $u_\ell = PSV(p)$ and $u_r = NSV(p) - 1$. Time is $O(t_{\text{RMQ}} + t_{\text{PNSV}})$.
- EDGELABEL(v, i): First, compute the string-depth of v by $d_1 = \text{SDEPTH}(v)$, and that of u = PARENT(v) by $d_2 = \text{SDEPTH}(u)$, in total time $O(t_{\text{RMQ}} + t_{\text{LCP}} + t_{\text{PNSV}})$. Now if $i > d_1 d_2$, return NULL, because i exceeds the length of the label of (u, v) in this case. Otherwise, the result is given by $t_{A[v_\ell]+d_2+i-1}$, since the edge-label of (u, v) is $T_{A[k]+d_2...A[k]+d_1-1}$ for an arbitrary $k \in [v_\ell, v_r]$. Total time is thus $O(t_{\text{SA}} + t_{\text{RMQ}} + t_{\text{LCP}} + t_{\text{PNSV}})$.

A final remark is that we can also simulate many other operations in suffix trees not listed here, e.g. suffix links, Weiner links, level ancestor queries, and many more.

11.3 Compressed LCP-Arrays

We now show how to reduce the space for the LCP-array H from $n \log n$ to O(n) bits. To this end, we first recall (Lemma 6) that the LCP-value can decrease by at most 1 when moving from suffix A[i] - 1 to A[i] in H (i.e., when enumerating the LCP-values in *text* order).

From Lemma 6, we can conclude that $I[1,n] = [H[A^{-1}[1]] + 1, H[A^{-1}[2]] + 2, H[A^{-1}[3]] + 3, \ldots, H[A^{-1}[n]] + n]$ is an array of *increasing* integers. Further, because no LCP-value can exceed the length of corresponding suffixes, we see that $H[A^{-1}[i]] \leq n - i + 1$. Hence, sequence I must be in range [1,n]. We encode I differentially: writing $\Delta[i] = I[i] - I[i-1]$ for the difference between entry i and i - 1, and defining I[0] = 0 for handling the border case, we encode $\Delta[i]$ in unary as $0^{\Delta[i]}$ 1. Let the resulting sequence be S.

$$T = C A C A A C C A C \$$$

$$A = 10 4 8 2 5 9 3 7 1 6$$

$$H = 0 0 1 2 2 0 1 2 3 1$$

$$I = 4 4 4 4 7 7 9 9 9 10$$

$$S = 00001 1 1 0001 1 001 1 1 01$$

Note that the number of 1's in S is exactly n, and that the number of 0's is at most n, as the $\Delta[i]$'s sum up to at most n. Hence, the length of S is at most 2n bits. We further prepare S for constant-time rank₀- and select₁-queries, using additional o(n) bits. Then H[i] can be retrieved by

$$H[i] = \mathsf{rank}_0(S, select_1(S, A[i])) - A[i] .$$

This is because the *select*-statement points to the position of the terminating '1' of $0^{\Delta[A[i]]1}$ in S, and the rank-statement counts the sum of Δ -values before that position, which is I[A[i]]. From this, in order to get H[i], we need to subtract A[i], which has been "artificially" added when deriving I from H.

By noting that there are exactly A[i] 1's up to position $select_1(S, A[i])$ in S (and therefore $select_1(S, A[i]) - A[i]$ 0's), the calculation can be further simplified to

$$H[i] = select_1(S, A[i]) - 2A[i] .$$

We have proved:

Theorem 25. The LCP-array H can be stored in 2n + o(n) bits such that retrieving an arbitrary entry H[i] takes $t_{\text{LCP}} = O(t_{\text{SA}})$ time.

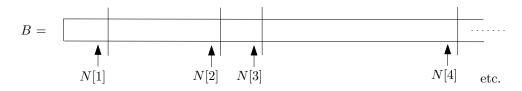
Note that with the sampled suffix array from Sect. 7.6, this means that we no more have constant-time access to H, as $t_{\rm SA} = O(\log n)$ in this case.

11.4 Select in o(n) Bits (*)

Definition 20. Given a bit-vector B[1,n], select₁(B,i) returns the position of the *i*'th 1-bit in B, or n + 1 if B contains less than *i* 1's. Operation select₀ is defined similarly.

Note that $\operatorname{rank}_1(B, \operatorname{select}(B, i)) = i$. The converse $\operatorname{select}(B, \operatorname{rank}(B, i))$ is only true if B[i] = 1. Note also that select_0 cannot be computed easily from select_1 (as it was the case for rank), so select_1 and select_0 have to be considered separately.

Solving *select*-queries is only a little bit more complicated than solving rank-queries. We divide the *range* of arguments for *select*₁ into subranges of size $\kappa = \lfloor \log^2 n \rfloor$, and store in N[i] the answer to $select_1(B, i\kappa)$. This table $N[1, \lceil \frac{n}{\kappa} \rceil]$ needs $O(\frac{n}{\kappa} \log n) = O(\frac{n}{\log n})$ bits, and divides B into *blocks* of different size, each containing κ 1's (apart from the last).



A block is called *long* if it spans more than $\kappa^2 = \Theta(\log^4 n)$ positions in *B*, and *short* otherwise. For the long blocks, we store the answers to all *select*₁-queries explicitly. Because there are at most $\frac{n}{\log^4 n}$ long blocks, this requires

$$O\left(\frac{n}{\kappa^2}\kappa\log n\right) = O\left(\underbrace{n/\log^4 n}_{\#\text{long blocks}} \times \underbrace{\log^2 n}_{\#\text{arguments}} \times \underbrace{\log n}_{\text{value from }[1,n]}\right) = O\left(\frac{n}{\log n}\right) = o(n) \text{ bits.}$$

Short blocks contain κ 1-bits and span at most κ^2 positions in B. We divide again their range of arguments into sub-ranges of size $\kappa' = \lfloor \log^2 \kappa \rfloor = \Theta(\log^2 \log n)$. In N'[i], we store the answer to $select_1(B, i\kappa')$, relative to the beginning of the block where i occurs:

$$N'[i] = select_1(B, i\kappa') - N[\underbrace{\lfloor \frac{i\kappa' - 1}{\kappa} \rfloor}_{\text{block before } i}].$$

Because the values in N' are in the range $[1, \kappa^2]$, table N' $[1, \lceil \frac{n}{\kappa'} \rceil]$ needs

$$O\left(\frac{n}{\kappa'}\log\kappa^2\right) = O\left(\frac{n}{\log^2\log n}\log\log n\right) = o(n)$$

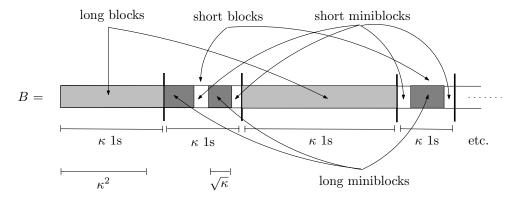
bits. Table N' divides the blocks into miniblocks, each containing κ' 1-bits.

Miniblocks are *long* if they span more than $\frac{\sqrt{\kappa}}{2} = \Theta(\log n)$ bits, and *short* otherwise. For long miniblocks, we store again the answers to all *select*-queries explicitly, relative to the beginning of the corresponding block. Because the miniblocks are contained in short blocks of length $\leq \kappa^2$, the answer to such a *select*-query takes $O(\log \kappa)$ bits of space. Thus, the total space for the long miniblocks is

$$O(\underbrace{n/\sqrt{\kappa}}_{\text{\#long miniblocks}} \times \underbrace{\kappa'}_{\text{\#arguments}} \times \log \kappa) = O\left(\frac{n\log^3\log n}{\log n}\right) = o(n)$$

bits.

Finally, because short miniblocks are of length $\frac{\log n}{2}$, we can use a global lookup table (analogous to P in the solution for rank) to answer *select*₁-queries within short miniblocks.



Answering *select*-queries is done by following the description of the data structure.

The structures need to be duplicated for $select_0$. We summarize this section in the following theorem.

Theorem 26. An n-bit vector B can be augmented with data structures of size o(n) bits such that $\operatorname{rank}_b(B, i)$ and $\operatorname{select}_b(B, i)$ can be answered in constant time $(b \in \{0, 1\})$.

12 Succinct Data Structures for RMQs and PSV/NSV Queries

This chapter shows that O(n) bits are sufficient to answer RMQs and PSV/NSV-queries in constant time. For our compressed suffix tree, we assume that all three queries are executed on the LCP-array H, although the data structures presented in this chapter are applicable to any array of ordered objects.

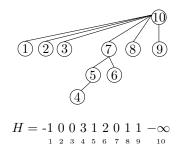
12.1 2-Dimensional Min-Heaps

We first define a tree that will be the basis for answering RMQs and NSV-queries. The solution for PSV-queries is symmetric. The following definition assumes that H[n + 1] is always the smallest value in H, what can be enforced by introducing a "dummy" element $H[n + 1] = -\infty$.

Definition 21. Let H[1, n + 1] be an array of totally ordered objects, with the property that H[n+1] < H[i] for all $1 \le i \le n$. The 2-dimensional Min-Heap \mathcal{M}_H of H is a tree an n nodes $1, \ldots, n$, defined such that NSV(i) is the parent-node of i for $1 \le i \le n$.

Note that \mathcal{M}_H is a well-defined tree whose root is n+1.

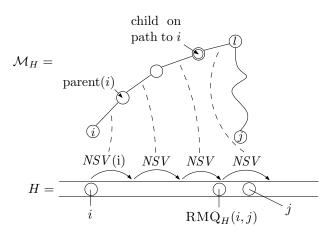
Example 11.



From the definition of \mathcal{M}_H , it is immediately clear that the value NSV(i) is given by the parent node of i $(1 \leq i \leq n)$. The next lemma shows that \mathcal{M}_H is also useful for answering RMQs on H.

Lemma 27. For $1 \le i < j \le n$, let $l = \text{LCA}_{\mathcal{M}_H}(i, j)$. Then if l = j, $\text{RMQ}_H(i, j) = j$. Otherwise, $\text{RMQ}_H(i, j)$ is given by the child of l that is on the path from l to i.

Proof: "graphical proof":



Example 12. Continuing the example above, let i = 4 and j = 6. We have $LCA_{\mathcal{M}_H}(4, 6) = 7$, and 5 is the child of 7 on the path to 4. Hence, $RMQ_H(4, 6) = 5$.

12.2 Balanced Parentheses Representation of Trees

Any ordered tree T on n nodes can be represented by a sequence B of 2n parentheses as follows: in a depth-first traversal of T, write an opening parenthesis '(' when visiting a node v for the first time, and a closing parenthesis ')' when visiting v for the last time (i. e., when all nodes in T_v have been traversed).

Example 13. Building on the 2d-Min-Heap from the Example 11, we have B = (()()()((()))())()).

In a computer, a '(' could be represented by a '1'-bit, and a ')' by a '0'-bit, so the space for B is 2n bits. In the lecture "Advanced Data Structures" it is shown that this representation allows us to answer queries like $\operatorname{rank}_{(}(B,i)$ and $\operatorname{select}_{)}(B,i)$, by using only o(n) additional space.

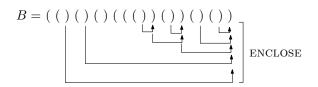
Note that the sequence B is *balanced*, in the sense that in each prefix the number of closing parentheses is no more than the number of opening parenthesis, and that there are n opening and closing parentheses each in total. Hence, this representation of trees is called *balanced* parentheses sequence (BPS).

We also need the following operation.

Definition 22. Given a sequence B[1, 2n] of balanced parentheses and a position *i* with B[i] = ')', enclose(B, i) returns the position of the closing parenthesis of the nearest enclosing '()'-pair.

In other words, if v is a node with closing parenthesis at position i < 2n in B, and w is the parent of v with closing parenthesis at position j in B, then enclose(B, i) = j. Note that enclose(i) > i for all i, because of the order in which nodes are visited in a depth first traversal.

Example 14.



We state the following theorem that is also shown in the lecture "Advanced Data Structures."

Theorem 28. There is a data structure of size $O\left(\frac{n \log \log n}{\log n}\right) = o(n)$ bits that allows for constant-time enclose-queries.

(The techniques are roughly similar to the techniques for rank- and *select*-queries.)

Now look at an arbitrary position i in B, $1 \le i \le 2n$. We define the *excess-value* E[i] at position i as the number of opening parenthesis in B[1, i] minus the number of closing parenthesis in B[1, i]. Note that the excess-values do not have to be stored explicitly, as

$$\begin{split} |E[i]| &= \ \mathrm{rank}_{(}(B,i) - \mathrm{rank}_{)}(B,i) \\ &= \ i - \mathrm{rank}_{)}(B,i) - \mathrm{rank}_{)}(B,i) \\ &= \ i - 2\mathrm{rank}_{)}(B,i) \;. \end{split}$$

Example 15.

 Note:

- 1. E[i] > 0 for all $1 \le i < 2n$
- 2. E[2n] = 0
- 3. If i is the position of the closing parenthesis of node v, then E[i] is the *depth* of v. (Counting starts at 0, so the root has depth 0.)

We also state the following theorem without proof.

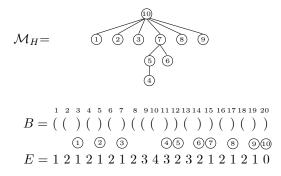
Theorem 29. Given a sequence B of balanced parentheses, there is a data structure of size $O\left(\frac{n \log \log n}{\log n}\right) = o(n)$ bits that allows to answer RMQs on the associated excess-sequence E in constant time.

(The techniques are again similar to rank and select: blocking and table-lookups. Note in particular that $\frac{\log n}{2}$ excess-values $E[x], E[x+1], \ldots, E\left[x + \frac{\log n}{2} - 1\right]$ are encoded in a single computer-word $B\left[x, x + \frac{\log n}{2} - 1\right]$, and hence it is again possible to apply the Four-Russians-Trick!)

12.3 Answering Queries

We represent \mathcal{M}_H by its BPS B, and identify each node i in \mathcal{M}_H by the position of its *closing* parenthesis in B.

Example 16.



Note that the (closing parenthesis of) nodes appear in B in sorted order - this is simply because in \mathcal{M}_H node *i* hast post-order number *i*, and the closing parenthesis appear in postorder by the definition of the BPS. This fact allows us to jump back and forth between indices in H and positions of closing parentheses ')' in B, by using rank- and select-queries in the appropriate sequences.

Answering NSV-queries is now simple. Suppose we wish to answer $NSV_H(i)$. We then move to the position of the *i*'th ')' by

$$x \leftarrow select_{i}(B, i)$$
,

and then call

$$y \leftarrow enclose(B, x)$$

in order to move to the position y of the closing parenthesis of the parent j of i in \mathcal{M}_H . The (yet unknown) value j is computed by

$$j \leftarrow \mathsf{rank}_{)}(B, y)$$
.

Example 17. We want to compute NSV(7). First compute $x \leftarrow select_j(B,7) = 15$, and then $y \leftarrow enclose(15) = 20$. The final result is $j \leftarrow rank_j(B,20) = 10$.

Answering RMQs is only slightly more complicated. Suppose we wish to answer $\operatorname{RMQ}_H(i, j)$ for $1 \leq i < j \leq n$. As before, we go to the appropriate positions in B by

$$x \leftarrow select_{0}(B, i)$$
 and

$$y \leftarrow select_{i}(B, j)$$
.

We then compute the position of the minimum excess-value in the range [x, y] by

$$z \leftarrow \operatorname{RMQ}_E(x, y)$$
,

and map it back to a position in H by

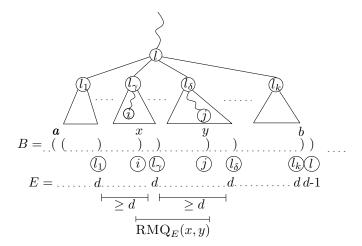
$$m \leftarrow \mathsf{rank}_{)}(B, z)$$
.

This is the final answer.

Example 18. We want to compute $\operatorname{RMQ}_H(4,9)$. First, compute $x \leftarrow \operatorname{select}_{(B,4)} = 11$ and $y \leftarrow \operatorname{enclose}(B,9) = 19$. The range minimum query yields $z \leftarrow \operatorname{RMQ}_E(11,19) = 15$. Finally, $m \leftarrow \operatorname{rank}_{(B,15)} = 7$ is the result.

We now justify the correctness of this approach. First assume that $\ell = \text{LCA}_{\mathcal{M}_H}(i, j)$ is different from j. Let ℓ_1, \ldots, ℓ_k be the children of ℓ , and assume $i \in T_{\ell_{\gamma}}$ and $j \in T_{\ell_{\delta}}$ for some $1 \leq \gamma < \delta \leq k$. By Lemma 27, we thus need to show that the position of the closing parenthesis of ℓ_{γ} is the position where E attains the minimum in E[x, y].

Example 19.



Let d-1 be the tree-depth of ℓ , and let B[a, b] denote the part of B that "spells out" T_{ℓ} (i.e., B[a, b] is the BPS of the sub-tree of T rooted at ℓ). Note that a < x < y < b, as i and j are both below ℓ in T.

Because B[a] is the opening parenthesis of node ℓ , we have E[a] = d. Further, because B is balanced, we have $E[c] \ge d$ for all a < c < b. But E assumes the values d at the positions of the closing parenthesis of nodes ℓ_{β} $(1 \le \beta \le k)$, in particular for ℓ_{γ} . Hence, the leftmost minimum in E[x, y] is attained at the position z of the closing parenthesis of node ℓ_{γ} , which is computed by an RMQ in E. The case where $\ell = j$ is similar (and even simpler to prove). Thus, we get:

Theorem 30. With a data structure of size 2n + o(n) bits, we can answer RMQs and NSVqueries on an array of n ordered objects on O(1) time.

The drawback of the 2d-Min-Heap, however, is that it is inherently asymmetric (as the parentrelationship is defined by the minimum to the *right*), and cannot be used for answering *PSV*queries as well. For this, we could build another 2d-Min-Heap \mathcal{M}_{H}^{R} on the *reversed* sequence H^{R} , using another 2n + o(n) bits. (Note that an interesting side-effect of this \mathcal{M}_{H}^{R} is that it would allow to compute the *rightmost* minimum in any query range, instead of the leftmost, which could have interesting applications in compressed suffix trees.)

In the lecture we also discussed the possibility to just add another bit-vector of length n bits — however, this seems only to work if we represent the 2d-Min-Heap by DFUDS (instead of BPS). If we plug all these structures into the compressed suffix tree from Chapter 11 (which was indeed the reason for developing the solutions for RMQs and PNSVs), we get:

Theorem 31. A suffix tree on a text of length n over an alphabet of size σ can be stored in |SA| + 3n + o(n) bits of space (where |SA| denotes the space for the suffix array), such that operations ROOT, ISLEAF, COUNT, ISANCESTOR, FIRSTCHILD, and LCA take O(1) time, and operations LEAFLABEL, SDEPTH, PARENT, NEXTSIBLING and EDGELABEL take $O(t_{sA})$ time (where t_{sA} denotes the time to retrieve an element from the suffix array).